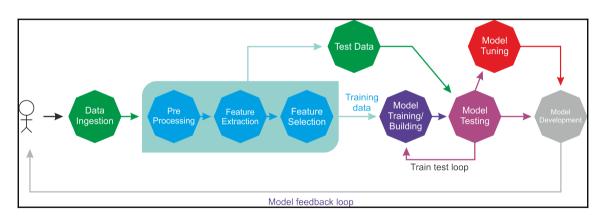
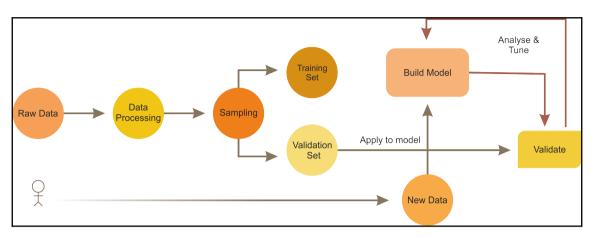
### **Table of Contents**

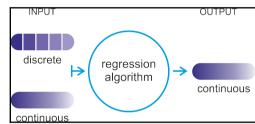
Chapter 1: Graphic bundle	1
Chapter 1: Analyzing Insurance Severity Claims	1
Chapter 2: Analyzing and Predicting Telecommunication Churn	10
Chapter 3: High Frequency Bitcoin Price Prediction from Histori	ical and
Live Data	21
Chapter 4: Population-Scale Clustering and Ethnicity Prediction	26
Chapter 5: Topic Modeling - A Better Insight into Large-Scale Te	exts 36
Chapter 6: Developing Model-based Movie Recommendation En	igines 41
Chapter 7: Options Trading Using Q-learning and Scala Play	
Framework	47
Chapter 8: Clients Subscription Assessment for Bank Telemark	eting
using Deep Neural Networks	55
Chapter 9: Fraud Analytics Using Autoencoders and Anomaly	
Detection	72
Chapter 10: Human Activity Recognition using Recurrent Neura	I
Networks	89
Chapter 11: Image Classification using Convolutional Neural Ne	tworks 97
Index	103

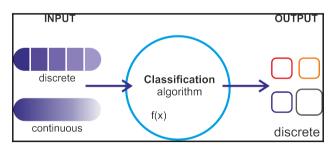
# **1**Graphic bundle

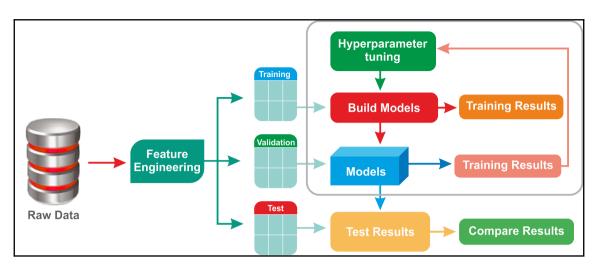
## **Chapter 1: Analyzing Insurance Severity Claims**







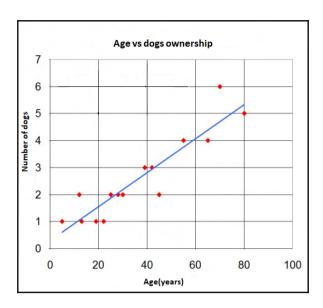




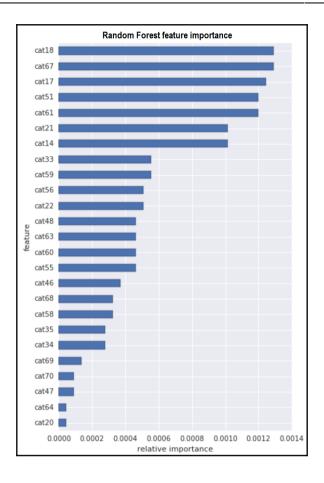


+	+			<b></b>	<b></b>	<b></b>	<del>+</del>
lid	cat1	cat2	cat3	cont1	cont2	cont3	loss
+	+			' 	' 	' 	' +
1	.  A	В	Α	0.7263	0.245921	0.187583	2213.18
2	A	В	Α	0.330514	0.737068	0.592681	1283.6
5	i Ai	В	Α	0.261841	0.358319	0.484196	3005.09
10	ј в	В	Α	0.321594	0.555782	0.527991	939.85
11		В				0.527991	
13	i Ai	В	Α	0.54667	0.681761	0.634224	5142.87
14		Α	Α	0.471447	0.737068	0.61366	1132.22
20	A	В	Α	0.826591	0.488789	0.26357	3585.75
23	A	В	В	0.330514	0.555782	0.440642	10280.2
24		В	Α	0.7263	0.358319	0.356819	6184.59
25	A	В	Α	0.496063	0.358319	0.65431	6396.85
33	A	В	Α	0.520698	0.422197	0.634224	5965.73
34	. B	Α	Α	0.321594	0.555782	0.527991	1193.05
41	В	Α	Α	0.351358	0.555782	0.440642	1071.77
47	' A	Α	Α	0.894333	0.299102	0.094942	585.18
48	A	Α	Α	0.472892	0.681761	0.484196	1395.45
49	A	В	В	0.424162	0.737068	0.80643	6609.32
51		Α	Α	0.834747	0.488789	0.246911	2658.7
52	A	Α	В	0.488816	0.422197	0.592681	4167.32
55	j A	Α	Α	0.391956	0.15999	0.26357	3797.89
+	+	+ <b>-</b>		- 	- 	- 	·+
only	showi	ing to	p 20	rows			

  cat109	  cat110	cat112	  cat113	+  cat116
+   BU	   BC	AS	 l S	+   LB
l BI	CQ			DP DP
I AB	DK DK		AF	GK
BI	CS			DJ
li н	c	Υ		СК
ј ві	cs	AS	AE	DJ
BI	DK	J	AF	DJ
BI	EB	АН	Υ	LO
BI	BC	K	AX	IE
BU	DW	U	S	LY
BI	AM	AS	H	GS
BI	AI	E	AX	HK
BI	CS	E	AE	DJ
AB	EG	AK	K	DC
BI	EG	AH	L	MP
BI	CQ	AI	BM	DS
BI	CL			DJ
BU	BC		S	LE
BI	CS			HQ
BI	BS	L	BM	HJ
+	·		h	·+
only sho	owing to	op 20 ro	OWS	



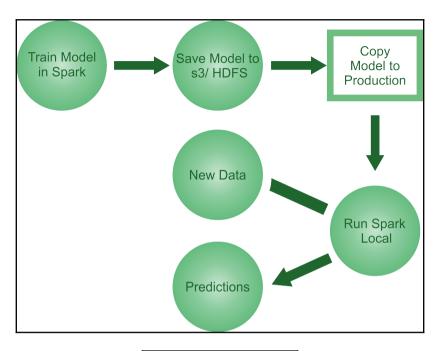
Loss	Task	Formula	Description
Squared Error	Regression	$\sum_{i=1}^N (y_i - F(x_i))^2$	Also called L2 loss. Default loss for regression tasks
Absolute Error	Regression	$\sum_{i=1}^{N} y_i-F(x_i) $	Also called L1 loss. Can be more robust to outliers than Squared Error.



cont1	1	0.085	0.45	0.37	0.025	0.76	0.37		0.93	0.81	0.6	0.61	0.53	0.057	0.01	
cont2	0.085	1	0.46	0.039	0.19	0.016	0.048	0.14	0.033	0.064	0.12	0.11	0.023	0.046	0.14	
cont3		0.46	1		0.089		0.098	0.19	0.42	0.33	0.025	0.0061	0.42	0.04	0.11	
cont4		0.039	0.34	1	0.16	0.22	0.12	0.53	0.33	0.28	0.12	0.13	0.18	0.017	0.036	
cont5	0.025	0.19	0.089	0.16	1	0.15	0.25	0.009	0.088	0.065	0.15	0.15	0.083	0.022	0.011	
cont6	0.76	0.016	0.35	0.22	0.15	1	0.66	0.44	0.8	0.88	0.77	0.79	0.82	0.042	0.041	
cont7	0.37	0.048	0.098	0.12	0.25	0.66	1	0.14	0.38	0.49	0.75	0.74	0.29	0.022	0.12	
cont8		0.14	0.19	0.53	0.009	0.44	0.14	1	0.45		0.3	0.32	0.48	0.044	0.031	
cont9	0.93	0.033	0.42	0.33	0.088	0.8	0.38	0.45	1	0.79	0.61	0.63	0.64	0.074	0.014	
cont10	0.81	0.064	0.33	0.28	0.065	0.88	0.49		0.79	1	0.7	0.71	0.71	0.042	0.02	
cont11	0.6	0.12	0.025	0.12	0.15	0.77	0.75	0.3	0.61	0.7	1	0.99	0.47	0.047	0.1	
cont12	0.61	0.11	0.0061	0.13	0.15	0.79	0.74	0.32	0.63	0.71	0.99	1	0.48	0.05	0.099	
cont13	0.53	0.023	0.42	0.18	0.083	0.82	0.29	0.48	0.64	0.71	0.47	0.48	1	0.048	0.004	
cont14	0.057	0.046	0.04	0.017	0.022	0.042	0.022	0.044	0.074	0.042	0.047	0.05	0.048	1	0.019	
loss	0.01	0.14	0.11	0.036	0.011	0.041	0.12	0.031	0.014	0.02	0.1	0.099	0.004	0.019	1	
	cont1	cont2	cont3	cont4	cont5	cont6	cont7	cont8	cont9	cont10	cont11	cont12	cont13	cont14	loss	

	Tı	raining set	
Metrics	Linear regression	Gradient Boosted Tree	Random Forest
MSE	4460667.3666198505	2711134.460296872	1340574.3409399686
RMSE	2112.0292059107164	1646.5522950385973	1157.8317412042081
$\mathbb{R}^2$	-0.1514435541595276	0.4979619968485668	0.7642745310548124
MAE	1356.9375609756164	1126.582534126603	809.5917285994619
Explained variance	8336528.638733305	8336528.638733303	8337897.224852404
	Val	lidation set	
Metrics	Linear regression	Gradient Boosted Tree	Random Forest
MSE	4839128.978963534	4796065.983773314	4312608.024875177
RMSE	2199.802031766389	2189.9922337244293	2076.6819749001475
R <sup>2</sup>	-0.24922962724089603	0.13708582379658474	0.1369507149716651
MAE	1356.419484419514	1289.9808960385383	1273.0714382935894
Explained variance	8724661.329105612	8724866.468978886	8737233.110450774

id	loss	id	loss	ic	ł	loss
4	1205.818863	4	2118.753		4	2182.815
6	2124.032479	6	2425.418		6	1935.753
9	11466.34892	9	8967.434		9	11069.49
12	4671.905613	12	5772.11	1	2	6639.439
15	-29.56590485	15	907.1143	1	5	988.8615
17	2312.270982	17	2106.422	1	7	2061.888
21	2381.246045	21	2134.453	2	1	1982.437
28	199.0961342	28	1159.63	2	8	1977.683
32	2526.540265	32	2465.344	3	2	3138.645
43	5046.292227	43	4356.98	4	3	4143.904
46	3768.996872	46	2730.829	4	6	4423.25
50	1368.325947	50	971.0264	5	0	1075.983
54	1971.648909	54	1818.144	5	4	1552.547
62	2891.711648	62	1705.926	6	2	1759.637
70	2945.419087	70	1903.267	7	0	2543.034
71	5565.365742	71	6196.935	7	1	6566.392
75	2342.345313	75	2546.685	7	5	2426.998
77	3035.87975	77	2462.602	7	7	3329.786
81	3512.796204	81	2926.829	8	1	3685.368





## Chapter 2: Analyzing and Predicting Telecommunication Churn

#### CONTRACTUAL



- Customers make purchases at discrete intervals, on a contract or autopay
- Cancellation event is observed and recorded
- Example: Netflix, cell phone service provider

#### **NON-CONTRSCTUAL**



- Customers are free to bay or not at any time
- Churn event is not explicitly observed

#### • Example: Online fashion retailer

#### **VOLUNTARY**

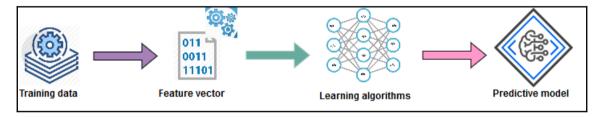


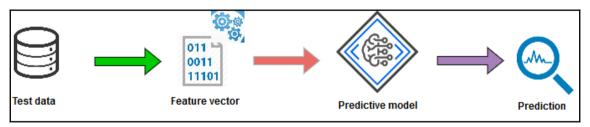
 Customers make the choice to leave the service

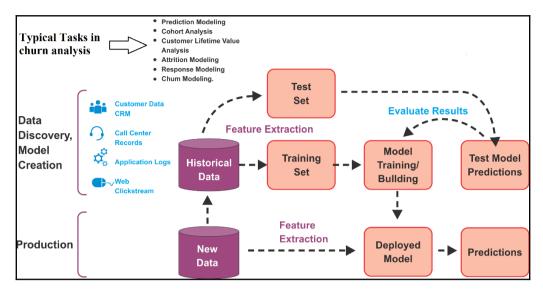
#### **INVOLUNTARY**



- Customers are forced to discontinue service and/or payments
- Example: credit card expiration



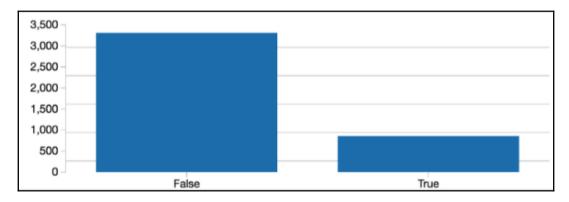




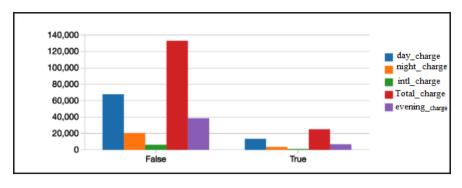
```
root
  -- state code: string (nullable = true)
  -- account length: integer (nullable = true)
  -- area code: string (nullable = true)
 -- international_plan: string (nullable = true)
 -- voice_mail_plan: string (nullable = true)
 -- num voice mail: double (nullable = true)
 -- total day mins: double (nullable = true)
  -- total_day_calls: double (nullable = true)
  -- total_day_charge: double (nullable = true)
 -- total_evening_mins: double (nullable = true)
 -- total_evening_calls: double (nullable = true)
 -- total evening charge: double (nullable = true)
 -- total night mins: double (nullable = true)
 -- total night calls: double (nullable = true)
 -- total_night_charge: double (nullable = true)
 -- total_international_mins: double (nullable = true)
 -- total_international_calls: double (nullable = true)
  -- total international charge: double (nullable = true)
  -- total_international_num_calls: double (nullable = true)
  -- churn: string (nullable = true)
```

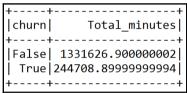
te len	acode i	ntlplan	vplan	numvmail	tdmins	tdcalls	tdcharge	temins	tecalls +	techarge	tnmins	tncalls	tncharge	timins	ticalls	ticharge	numcs	chu
KS   128	415	No	Yes	25.0	265.1	110.0	45.07	197.4	99.0	16.78	244.7	91.0	11.01	10.0	3.0	2.7	1.0	Fal
OH   107	415	No	Yes	26.0	161.6	123.0	27.47	195.5	103.0	16.62	254.4	103.0	11.45	13.7	3.0	3.7	1.0	
NJ   137	415	No	No	0.0	243.4	114.0	41.38	121.2	110.0	10.3	162.6	104.0	7.32	12.2	5.0	3.29	0.0	Fal
OH  84	408	Yes	No	0.0	299.4	71.0	50.9	61.9	88.0	5.26	196.9	89.0	8.86	6.6	7.0	1.78	2.0	[Fa]
OK   75	415	Yes	No	0.0	166.7	113.0	28.34	148.3	122.0	12.61	186.9	121.0	8.41	10.1	3.0	2.73	3.0	Fa.
AL   118	510	Yes	No	0.0	223.4	98.0	37.98	220.6	101.0	18.75	203.9	118.0	9.18	6.3	6.0	1.7	0.0	Fa.
MA   121	510	No	Yes	24.0	218.2	88.0	37.09	348.5	108.0	29.62	212.6	118.0	9.57	7.5	7.0	2.03	3.0	Fa
MO 147	415	Yes	No	0.0	157.0	79.0	26.69	103.1	94.0	8.76	211.8	96.0	9.53	7.1	6.0	1.92	0.0	Fa
WV 141	415	Yes	Yes	37.0	258.6	84.0	43.96	222.0	111.0	18.87	326.4	97.0	14.69	11.2	5.0	3.02	0.0	Fa
RI 74	415	No	No	0.0	187.7	127.0	31.91	163.4	148.0	13.89	196.0	94.0	8.82	9.1	5.0	2.46	0.0	Fa
IA 168	408	No	No	0.0	128.8	96.0	21.9	104.9	71.0	8.92	141.1	128.0	6.35	11.2	2.0	3.02	1.0	Fa
MT   95	510	No	No	0.0	156.6	88.0	26.62	247.6	75.0	21.05	192.3	115.0	8.65	12.3	5.0	3.32	3.0	Fa
IA 62	415	No	No	0.0	120.7	70.0	20.52	307.2	76.0	26.11	203.0	99.0	9.14	13.1	6.0	3.54	4.0	Fa
ID  85	408	No	Yes	27.0	196.4	139.0	33.39	280.9	90.0	23.88	89.3	75.0	4.02	13.8	4.0	3.73	1.0	Fa
VT   93	510	No	No	0.0	190.7	114.0	32.42	218.2	111.0	18.55	129.6	121.0	5.83	8.1	3.0	2.19	3.0	Fa
VA 76	510	No	Yes	33.0	189.7	66.0	32.25	212.8	65.0	18.09	165.7	108.0	7.46	10.0	5.0	2.7	1.0	Fa
TX 73	415	No	No	0.0	224.4	90.0	38.15	159.5	88.0	13.56	192.8	74.0	8.68	13.0	2.0	3.51	1.0	Fa
FL   147	415	No	No	0.0	155.1	117.0	26.37	239.7	93.0	20.37	208.8	133.0	9.4	10.6	4.0	2.86	0.0	Fa
CO  77	408	No	No	0.0	62.4	89.0	10.61	169.9	121.0	14.44	209.6	64.0	9.43	5.7	6.0	1.54	5.0	İΤ
AZ   130	415	No	No	0.0	183.0	112.0	31.11	72.9	99.0	6.2	181.8	78.0	8.18	9.5	19.0	2.57	0.0	Fa
++	<del>i</del> -								+							+		F

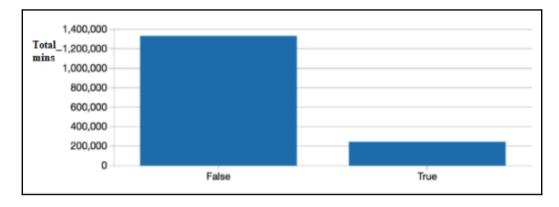
summary	state_code	account_length	area_code	international_plan	voice_mail_plan
count	2666	2666	2666	2666	2666
mean	null	100.62040510127532	437.43885971492875	null	null
stddev	null	39.56397365334985	42.521018019427174	null	nul]
min	AK	1	408	No	No
max	į WY	243	510	Yes	Yes
	+				, +

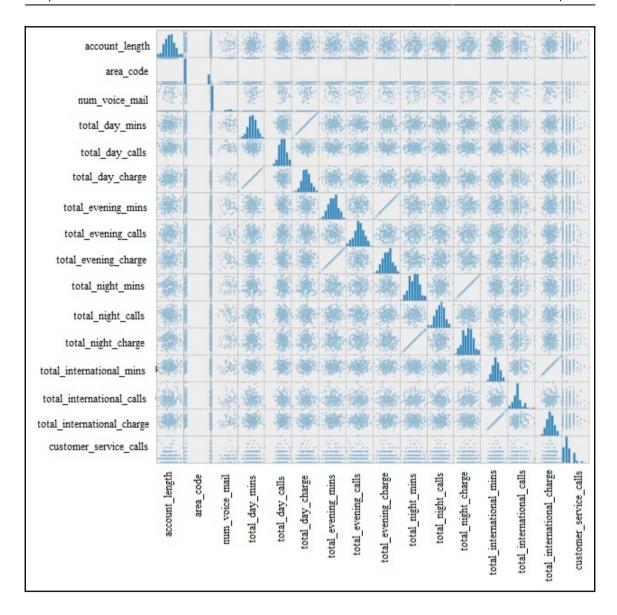


++  churn  ++	TDC	TEC	++   TNC	TIC	+   Total_charge  
	67812.109999999997 13533.9600000000005				133102.99   25157.850000000002









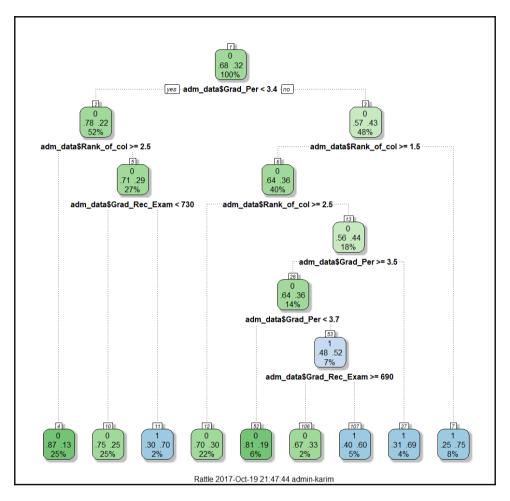
account_length	international_plan	num_voice_mail	total_day_calls	total_international_num_calls churn
84	Yes	0.0	71.0	2.0 False
74	No	0.0	127.0	0.0 False
95	No	0.0	88.0	3.0 False
62	No	0.0	70.0	4.0 False
147	No	0.0	117.0	0.0 False
77	No	0.0	89.0	5.0 True
130	No	0.0	112.0	0.0 False
142	No	0.0	95.0	2.0 False
12	No	0.0	118.0	1.0 True
57	No	25.0	94.0	0.0 False
	- 	+	+	
only showing top	10 rows			

```
|label|Predicted_label|
                                 probability
                    0.0 | [0.50128534704370...
   0.0
                   0.0 | [0.50128534704370...
   1.0
   1.0
                   0.0 [0.50128534704370...
   0.0
                   0.0 | [0.50128534704370...
                   0.0 | [0.50128534704370...
   0.01
   0.0
                   0.0 | [0.50128534704370...
   0.0
                   0.0 | [0.50128534704370...
   1.0
                   0.0|[0.50128534704370...
   0.0
                   0.0 [0.50128534704370...
   0.0
                    0.0 [0.50128534704370...
only showing top 10 rows
```

```
🔝 Markers 🔲 Properties 🤼 Servers 🗯 Data Source Explorer 😽 Progress 🍱 JUnit 📮 Console 🛭
<terminated> ChurnPredictionLR$ [Scala Application] C:\Program Files\Java\jdk1.8.0_131\bin\javaw.exe (Jan 1,
18/01/01 16:57:27 WARN NativeCodeLoader: Unable to load native-hadoop library for
18/01/01 16:57:30 WARN BLAS: Failed to load implementation from: com.github.fommil
18/01/01 16:57:30 WARN BLAS: Failed to load implementation from: com.github.fommil
18/01/01 16:57:30 WARN SparkSession$Builder: Using an existing SparkSession; some
18/01/01 16:57:32 WARN Utils: Truncated the string representation of a plan since
Total Count: 667
Correct: 534
Wrong: 133
Ratio wrong: 0.19940029985007496
Ratio correct: 0.800599700149925
Ratio true positive: 0.7136431784107946
Ratio false positive: 0.14392803598200898
Ratio true negative: 0.08695652173913043
Ratio false negative: 0.05547226386806597
```

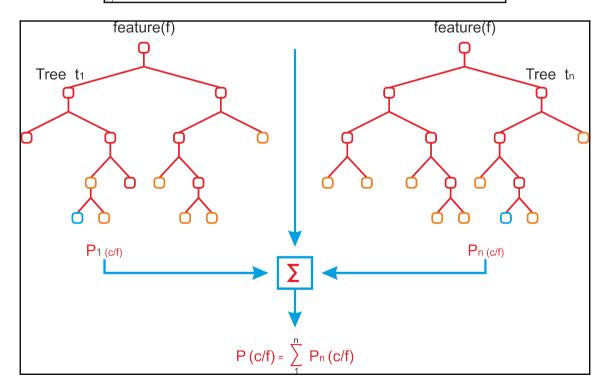
```
llabell
                  features
                                  rawPrediction|prediction|
  0.0|[117.0,0.0,0.0,18...|[0.08973008965728...|
                                                      0.01
  1.0 [65.0,0.0,0.0,129...] [-0.2242381550714...]
                                                      1.0
  1.0 [161.0,0.0,0.0,33...] [-1.4711802407566...]
                                                       1.0
  0.0|[111.0,0.0,0.0,11...|[1.32527571170096...|
                                                       0.01
  0.0 | [49.0,0.0,0.0,119... | [0.85288284318901... |
                                                       0.0
  0.0 | [36.0,0.0,30.0,14... | [1.62981681295705... |
                                                       0.01
  0.0|[65.0,0.0,0.0,211...|[-0.2107700769615...|
                                                       1.0
  1.0|[119.0,0.0,0.0,15...|[-0.7029272317993...]]
                                                      1.0
  0.0 | [10.0,0.0,0.0,186... | [-0.1759587872812... |
                                                      1.0
  0.0 | [68.0, 0.0, 0.0, 148... | [0.15925905739758... |
                                                       0.0
  only showing top 10 rows
```

```
🙎 Markers 🔲 Properties 🚜 Servers 🛍 Data Source Explorer 🔫 Progress 🏼 Junit
<terminated> ChurnPredictionSVM$ [Scala Application] C:\Program Files\Java\jdk1.8.0_1
18/01/01 17:09:07 WARN NativeCodeLoader: Unable to load native-ha
18/01/01 17:09:11 WARN BLAS: Failed to load implementation from:
18/01/01 17:09:11 WARN BLAS: Failed to load implementation from:
18/01/01 17:09:11 WARN SparkSession$Builder: Using an existing SparkSession$Builder: Using an existing SparkSession$Builder:
18/01/01 17:09:14 WARN Utils: Truncated the string representation
Total Count: 667
Correct: 515
Wrong: 152
Ratio wrong: 0.22788605697151423
Ratio correct: 0.7721139430284858
Ratio true positive: 0.6686656671664168
Ratio false positive: 0.1889055472263868
Ratio true negative: 0.10344827586206896
Ratio false negative: 0.038980509745127435
```



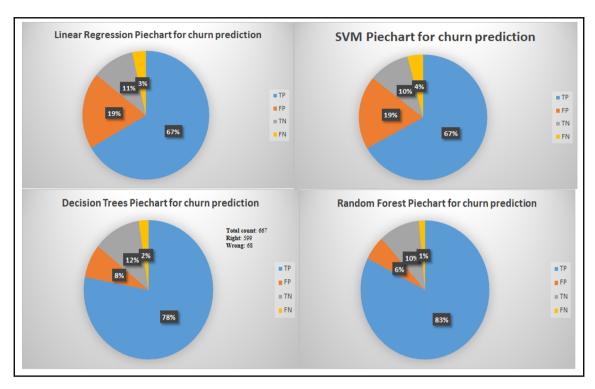
  label Predic	ted_label	probability
0.0    1.0    1.0    0.0    0.0    0.0	1.0  0.0 [0.86 0.0 [0.86 0.0 [0.86	[1.0,0.0] 523809523809  [0.0,1.0]] 54545454545454  54545454545454
0.0    1.0    0.0    0.0  ++	1.0 [0.09 0.0 [0.86	263157894736  523809523809  54545454545454  54545454545454

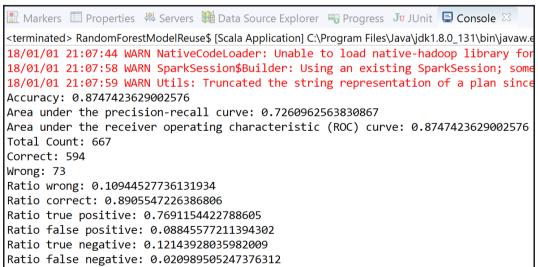
🔣 Markers 📃 Properties 🚜 Servers 🔰 Data Source Explorer 🕞 Prog <terminated > ChurnPredictionDT\$ [Scala Application] C:\Program Files\Jav 18/01/01 17:40:19 WARN NativeCodeLoader: Unable to load 18/01/01 17:40:22 WARN BLAS: Failed to load implementat 18/01/01 17:40:22 WARN BLAS: Failed to load implementat 18/01/01 17:40:22 WARN SparkSession\$Builder: Using an 6 18/01/01 17:40:25 WARN Utils: Truncated the string repr Total Count: 667 Correct: 599 Wrong: 68 Ratio wrong: 0.10194902548725637 Ratio correct: 0.8980509745127436 Ratio true positive: 0.7796101949025487 Ratio false positive: 0.07796101949025487 Ratio true negative: 0.1184407796101949 Ratio false negative: 0.0239880059970015



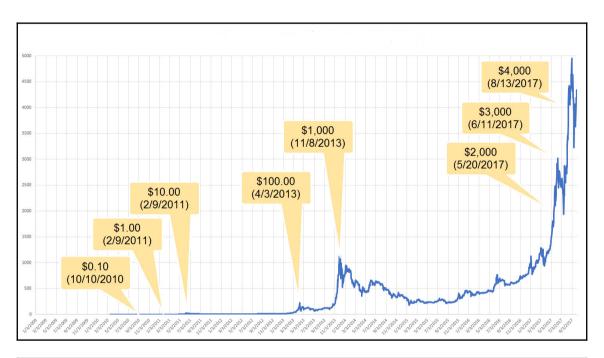
```
|label|Predicted label|
                                probability
  0.0
                  1.0 [0.47967610185334...
  1.0
                  1.0 [0.38531389528766...
  1.0
                  1.0 [0.06850345623033...
  0.0
                  0.0 [0.88942965019863...
  0.0
                  0.0 [0.79162145165495...
  0.0
                  0.0 [0.92841581163596...
  0.0
                  1.0 [0.41083015977062...
  1.0
                  1.0 | [0.21531047960566...
  0.0
                  1.0 [0.49987532729656...
  0.0
                  1.0 [0.49313495545749...]
only showing top 10 rows
```

```
🔣 Markers 🔲 Properties 🚜 Servers 🗯 Data Source Explorer 🕞 Progress
<terminated > ChurnPredictionRF$ [Scala Application] C:\Program Files\Java\jdk^
18/01/01 17:56:21 WARN NativeCodeLoader: Unable to load nat
18/01/01 17:56:24 WARN BLAS: Failed to load implementation
18/01/01 17:56:24 WARN BLAS: Failed to load implementation
18/01/01 17:56:24 WARN SparkSession$Builder: Using an exist
18/01/01 17:56:26 WARN Utils: Truncated the string represen
Total Count: 667
Correct: 594
Wrong: 73
Ratio wrong: 0.10944527736131934
Ratio correct: 0.8905547226386806
Ratio true positive: 0.7691154422788605
Ratio false positive: 0.08845577211394302
Ratio true negative: 0.12143928035982009
Ratio false negative: 0.020989505247376312
```

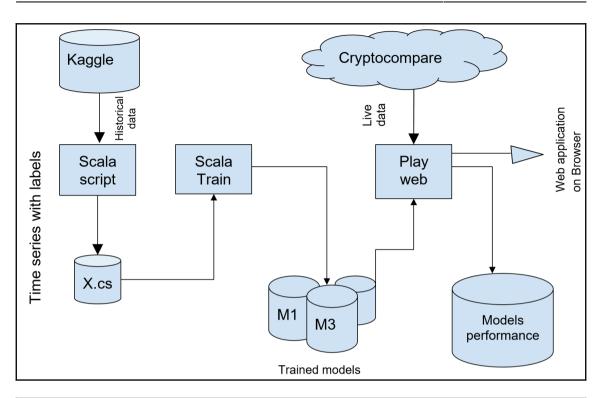


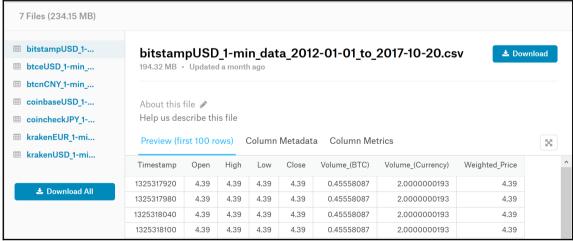


## **Chapter 3: High Frequency Bitcoin Price Prediction from Historical and Live Data**



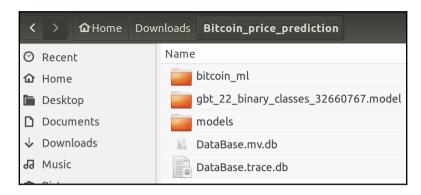
Sell Orders	ders O Total BTC available: 1750.71805785			<b>Buy Orders</b>		O Total USD available: 6696945.67
Price per BTC	BTC Amount	Total: (USD)		Price per BTC	BTC Amount	Total: (USD)
7939.9995	₿0.01000000	\$ 79.40	_	7928.8630	<b>₽</b> 1.50000000	\$ 11893.30
7939.9996	<b>\$</b> 0.20089966	\$ 1595.15		7925.9968	₿0.20000000	\$ 1585.20
7940.0000	<b>B</b> 0.97584509	\$ 7748.22		7922.0025	<b>\$</b> 0.12085076	\$ 957.39
7940.6878	<b>B</b> 0.07720776	\$ 613.09		7922.0002	₿0.07081516	\$ 561.00
				7922.0000	₿0.01222727	\$ 96.87
7942.1143	₿0.12500000	\$ 992.77		7920.9969	<b>\$</b> 0.14285714	\$ 1131.58
7946.8971	₿0.21900000	\$ 1740.38		7920.0002	<b>B</b> 0.15823611	\$ 1253.24
7946.8972	₿0.15752729	\$ 1251.86			<b>₿</b> 0.01912455	
7946.8973	<b>\$</b> 0.14285714	\$ 1135.28		7920.0000		\$ 151.47
7949.3878	<b>\$</b> 0.14285714	\$ 1135.63		7912.7966	₿0.06831213	\$ 540.54
7949.6000	<b>\$</b> 0.01030000	\$81.89		7912.7964	<b>\$</b> 0.14285714	\$ 1130.40
7000	***	A 400 07	-	7911.0002	<b>\$</b> 0.27142679	\$ 2147.26

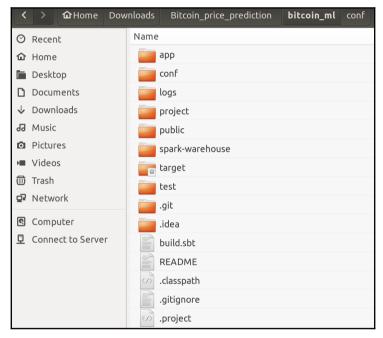




+   Timestamp	+  Open	+  High	Low	Close	+ Volume_(BTC)	Volume_(Currency)	  Weighted_Price
+	+	+	++	+	+		+
1325317920	4.39	4.39	4.39	4.39	0.45558087	2.0000000193	4.39
1325317980	4.39	4.39	4.39	4.39	0.45558087	2.0000000193	4.39
1325318040	4.39	4.39	4.39	4.39	0.45558087	2.0000000193	4.39
1325318100	4.39	4.39	4.39	4.39	0.45558087	2.0000000193	4.39
1325318160	4.39	4.39	4.39	4.39	0.45558087	2.0000000193	4.39
1325318220	4.39	4.39	4.39	4.39	0.45558087	2.0000000193	4.39
1325318280	4.39	4.39	4.39	4.39	0.45558087	2.0000000193	4.39
1325318340	4.39	4.39	4.39	4.39	0.45558087	2.0000000193	4.39
1325318400	4.39	4.39	4.39	4.39	0.45558087	2.0000000193	4.39
1325318460	4.39	4.39	4.39	4.39	0.45558087	2.0000000193	4.39
+	+	+	++	+	+		++
only showing	g top	10 r	OWS				

Parameter	Туре	Required	Default	Info
fsym	string	true		From Symbol
tsym	string	true		To Symbols
е	string	true	CCCAGG	Name of exchange
extraParams	string	false	NotAvailable	Name of your application
sign	bool	false	false	If set to true, the server will sign the requests.
tryConversion	bool	false	true	If set to false, it will try to get values without using any conversion at all
aggregate	int	false	1	
limit	int	false	1440	Max 2000
toTs	timestamp	false		

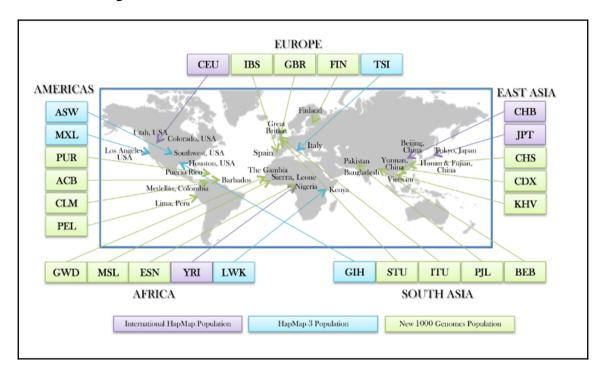


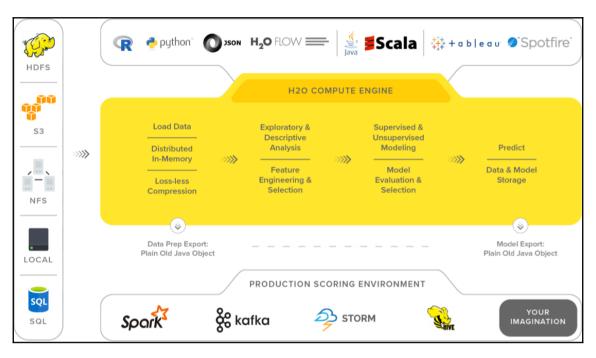


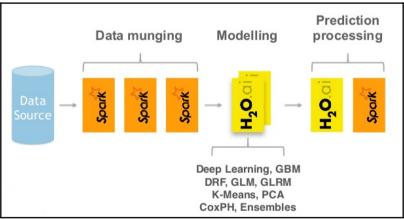
```
abel for timestamp: 1516836240Details: probability distribution: [0.6036457093603714,0.39635429063962857] label: 0.0 rawPrediction: [0.21033948366056338.-0.21033948366056338] [info] application - we should not buy -> price will not increase Signal
[info] application - SchedulerActor job runs at 1516836380451
                              cv gbt 22 binary classes 95522293.model has predicted 1 label, actual price delta
[info] application -
 was 0.199999999989086
[info] application -
                               cv_gbt_22_binary_classes_94940481.model has predicted 1 label, actual price delta
 was 0.1999999999989086
[info] application - gbt_22_binary_classes_32660767.model has predicted 0 label, actual price delta was 0
 .1999999999989086
[info] application - Predicting next price change: gbt_22_binary_classes_32660767.model has predicted 1 l abel for timestamp: 1516836300Details: probability distribution: [0.46438621191794804,0.535613788082052]
 label: 1.0 rawPrediction: [-0.07134839872345475,0.07134839872345475] 💳 Raw prediction
[info] application - we should buy -> price will go up
[info] application - SchedulerActor job runs at 1516836410452
[info] application - __cv__gbt_22_binary_classes_95522293.model has predicted 1 label, actual price delta
 was 0.1999999999989086
 [info] application - _cv_gbt_22_binary_classes_94940481.model has predicted 1 label, actual price delta was 0.1999999999989086
[info] application - gbt_22_binary_classes_32660767.model has predicted 0 label, actual price delta was 0
.199999999989086
[info] application - Predicting next price change: gbt_22_binary_classes_32660767.model has predicted 1 l abel for timestamp: 1516836300Details: probability distribution: [0.46438621191794804,0.535613788082052] label: 1.0 rawPrediction: [-0.07134839872345475,0.07134839872345475]
```

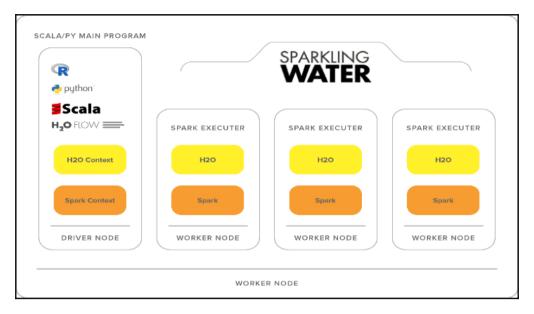
Bitcoin Price Prediction × Inbox - jason.jboss.smit × +				(-		
(c) → C (a) (incomplete 2000)						
Model Version	True Positive Rate	False Positive Rate	True Negative Rate	False Negative Rate	Total Predictions	
gbt_22_binary_classes_32660767.model	24	16	199	124	363	
cvgbt_22_binary_classes_95522293.model	78	125	90	70	363	
cvgbt_22_binary_classes_94940481.model	78	125	90	70	363	

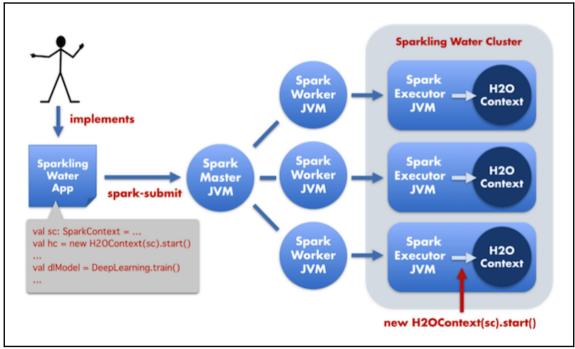
## **Chapter 4: Population-Scale Clustering and Ethnicity Prediction**

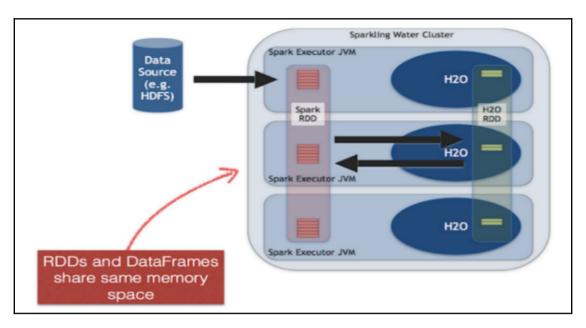


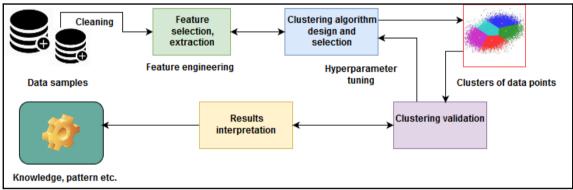


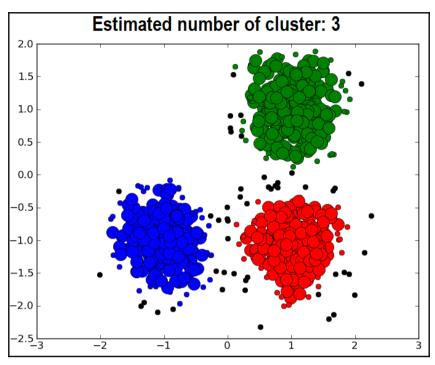


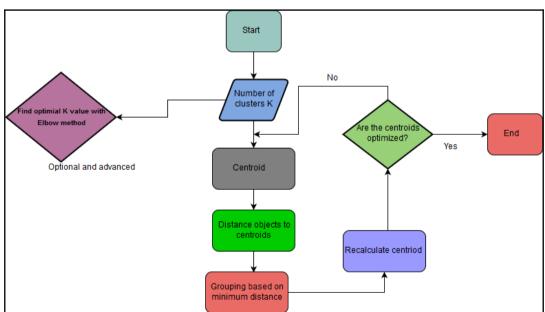


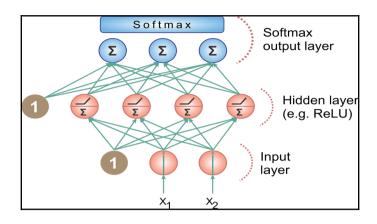


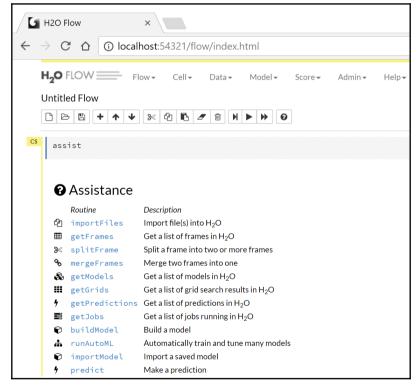




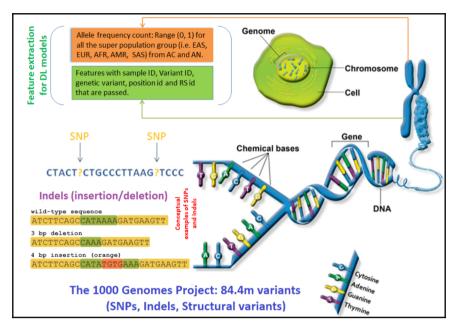


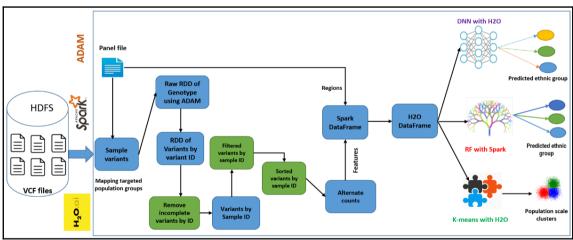






- 1					
	Sample ID	Pop Group	Ethnicity	Super pop. group	Gender
	HG00096	GBR	British in England and Scotland	EUR	male
	HG00171	FIN	Finnish in Finland	EUR	female
	HG00472	CHS	Southern Han Chinese	EAS	male
	HG00551	PUR	Puerto Ricans from Puerto Rico	AMR	female




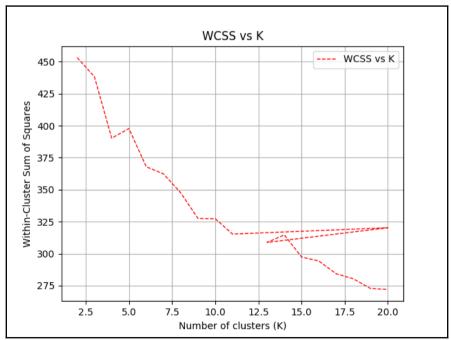


+				3308294   - 2031		
GBR	1	1	øj	ø	ø	
CHB	0	0	0	0	0	
СНВ	0	0	0	0	0	
ASW	0	0	0	0	0	
ASW	0	0	0	0	0	
СНВ	0	0	0	0	0	
ASW	0	0	0	0	0	
GBR	0	0	0	0	0	
ASW	0	0	0	0	0	
ASW	0	0	0	0	0	

+				+			<u></u>
-2099651974	-2086354790	-2051555302	-2033308294	-2031516326	-1948345126	-1933334022	-1900872614  
1 1	+   1	 اه	+ اه	+ ۱م	 اه	9	 ا ها
0	0	0	0	0	0	0	0
0	0	0	0	0	0	0	0
0	0	0	0	0	0	0	0
0	0	0	0	0	0	0	0
0	0	0	0	0	0	0	0
0	0	0	0	0	1	0	0
0	0	0	0	0	0	0	0
0	0	0	0	0	0	1	0
0	0	0	0	0	1	1	0
++	+		+	+			+

```
features|
(59,[0,1],[1.0,1.0])
(59,[35,51],[1.0,...
(59,[39,42],[1.0,...
(59,[11,16,18,28,...
(59,[9,16],[1.0,1...
(59,[28,35],[1.0,...
(59,[5,9,10,16,28...
     (59,[17],[1.0])
|(59,[6,9,13,21,44...|
(59,[5,6,18,19,21...
     (59,[31],[1.0])
(59,[6,11,51],[1....
(59,[13,38,39],[1...
(59,[11,17,28,35,...
     (59,[35],[1.0])
     (59,[12],[1.0])|
      (59,[2],[1.0])
(59,[6,10,38,43,4...
(59,[0,1,29,34,51...
(59,[21,26],[1.0,...
only showing top 20 rows
```

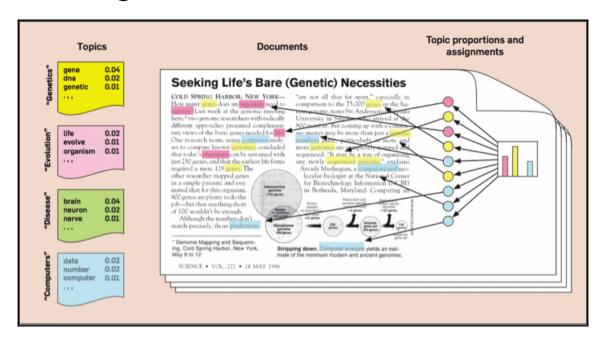


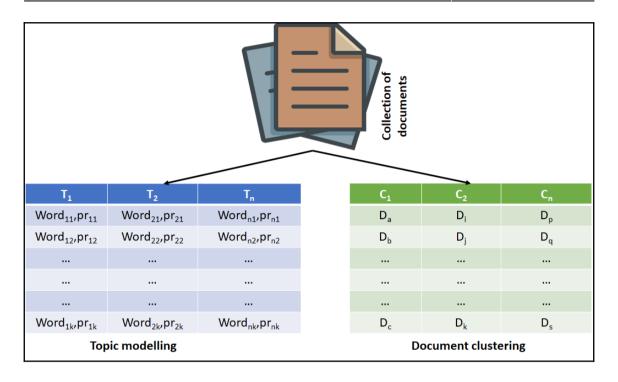


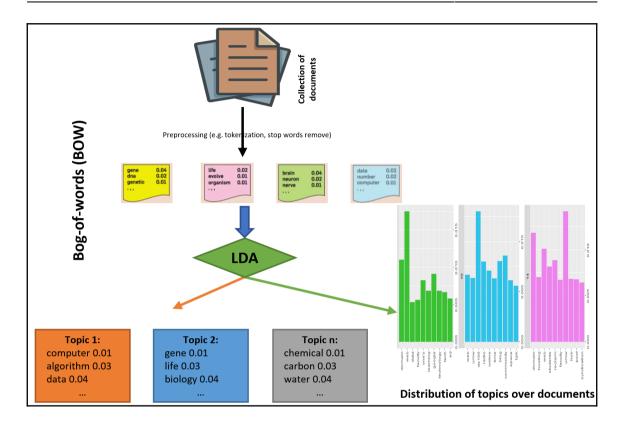
14436	FJ-1-13	INFO:	Variable	Relative Importance	Scaled Importance	Percentage
14436	FJ-1-13	INFO:	1158554348	1.000000	1.000000	0.048158
14436	FJ-1-13	INFO:	382875466	0.875208	0.875208	0.042148
14436	FJ-1-13	INFO:	-2090607845	0.731845	0.731845	0.035244
14436	FJ-1-13	INFO:	-819576211	0.672748	0.672748	0.032398
14436	FJ-1-13	INFO:	-1260378822	0.638622	0.638622	0.030755
14436	FJ-1-13	INFO:	2007209848	0.610795	0.610795	0.029414
14436	FJ-1-13	INFO:	-1335940486	0.599973	0.599973	0.028893
14436	FJ-1-13	INFO:	-1322225030	0.594180	0.594180	0.028614
14436	FJ-1-13	INFO:	450084336	0.586172	0.586172	0.028229
14436	FJ-1-13	INFO:	-255958118	0.578301	0.578301	0.027850
14436	FJ-1-13	INFO:				
14436	FJ-1-13	INFO:	-1900872614	0.211800	0.211800	0.010200
14436	FJ-1-13	INFO:	-1867424774	0.201258	0.201258	0.009692
14436	FJ-1-13	INFO:	1354464014	0.195077	0.195077	0.009394
14436	FJ-1-13	INFO:	-41485958	0.194468	0.194468	0.009365
14436	FJ-1-13	INFO:	-626609286	0.185900	0.185900	0.008952
14436	FJ-1-13	INFO:	-512787196	0.175550	0.175550	0.008454
14436	FJ-1-13	INFO:	-1042530870	0.171109	0.171109	0.008240
14436	FJ-1-13	INFO:	82236026	0.168544	0.168544	0.008117
14436	FJ-1-13	INFO:	1956396058	0.156438	0.156438	0.007534
14436	FJ-1-13	INFO:	1607716763	0.146275	0.146275	0.007044

+   features	label	rawPrediction	+   probability	prediction
+			+	
(53,[1,3,4,14,21,	1.0	[0.38297872340425	[0.02553191489361]	2.0
(53,[2,8,25,26,27	4.0	[0.3666666666666	  [0.0244444444444	4.0
(53,[3,14,44],[1	1.0	[3.90762287854543	[0.26050819190302]	2.0
(53,[13,34,41],[1	4.0	[1.68452289397281	[0.11230152626485	4.0
(53,[15],[1.0])	0.0	[5.12742506561441	[0.34182833770762	0.0
(53,[15,31],[1.0,	0.0	[9.67183173350930	[0.64478878223395	0.0
(53,[],[])	1.0	[5.51940674120168	[0.36796044941344	0.0
(53,[],[])	2.0	[5.51940674120168	[0.36796044941344	0.0
(53,[2,3,14,21,35	2.0	[3.92063117699910	[0.26137541179994	2.0
(53,[3,17,18,39,4	1.0	[0.8,11.333333333	[0.05333333333333	1.0
+			++	+
only showing top 10 ro	DWS			

## **Chapter 5: Topic Modeling - A Better Insight** into Large-Scale Texts



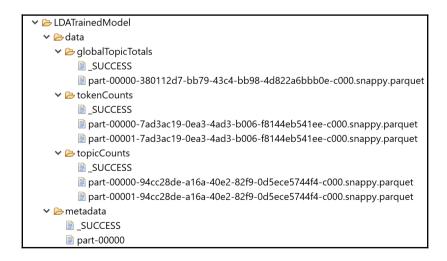





Topic: 0 Terms   Index   Weight	Topic: 1 Terms   Index   Weight
space 10665 0.046582 just 10667 0.034397 posted 10637 0.016093 love 10661 0.015652 photo 10639 0.013296 cosmic 10635 0.013212 angry 10656 0.012860 like 10666 0.012629 life 10640 0.012107 time 10662 0.011634	smile 10668 0.129227 just 10667 0.024922 good 10663 0.022404 hope 10645 0.017981 going 10655 0.015764 thanks 10648 0.014945 time 10662 0.014941 like 10666 0.014827 think 10659 0.012702
Topic: 2 Terms   Index   Weight  grin	Topic: 3 Terms   Index   Weight
Sum:= 0.21172148557919923	Sum:= 0.14905966677477597

|20 000 2000010 th...| |fifty two still ...| please this loo... gable this Sheridan world ... wiretap with Ca... find plea Lamb h... find 10th aes... Disney alad10 tx... Alcott Gutenber... this hand dom... please this loo... HORATIO breaker... HORATIO ragged ... HORATIO upward s... RESEARCH Electro... tradition Richard... able across thi... -----+

ID Year
1978 Short abstract
1978 1H NMR of valine tRNA modified bases. Evidence for multiple conformations.
2 1978 ABBREVIATIONS IN MEDICINE
3 1978 3'End labelling of RNA with 32P suitable for rapid gel sequencing.
4 1978 ABBREVIATIONS IN MEDICINE
5 1978 Absence of plant uptake and translocation of polybrominated biphenyls (PBBs).
6 1978 Abstracts/Sommaires/Zusammenfassungen



## Chapter 6: Developing Model-based Movie Recommendation Engines



	HP1	HP2	HP3	TW	SW1	SW2	SW3	
А	4			5	1			
В	5	5	4					
С				2	4	5		
D		3					3	

```
Die Hard (1988) | Fearless (1993) | -0.7674 | -0.4338 | 0.8622 | 0.0549

Die Hard (1988) | How to Make an American Quilt (1995) | -0.5106 | -0.3919 | 0.9056 | 0.1284

Die Hard (1988) | Rich Man's Wife, The (1996) | -0.8807 | -0.3626 | 0.9109 | 0.0303

Die Hard (1988) | Flubber (1997) | -0.5881 | -0.3619 | 0.8630 | 0.0632

Die Hard (1988) | His Girl Friday (1940) | -0.5411 | -0.3608 | 0.9478 | 0.0778

Die Hard (1988) | Believers, The (1987) | -0.8416 | -0.3466 | 0.8789 | 0.0302

Die Hard (1988) | Crow: City of Angels, The (1996) | -0.4753 | -0.3268 | 0.8096 | 0.0913

Die Hard (1988) | Barb Wire (1996) | -0.4983 | -0.3265 | 0.8632 | 0.0805

Die Hard (1988) | Ninotchka (1939) | -0.6143 | -0.3218 | 0.8956 | 0.0464

Die Hard (1988) | Goofy Movie, A (1995) | -0.8528 | -0.3198 | 0.8540 | 0.0253
```

```
Inventing the Abbotts (1997) | -0.7423 | -0.3888 | 0.9075 | 0.0636
Postino, Il (1994)
Postino, Il (1994)
                     Safe (1995) | -0.7462 | -0.3535 | 0.9568 | 0.0549
Postino, Il (1994)
                     Until the End of the World (Bis ans Ende der Welt) (1991) | -0.8343 | -0.3435 | 0.8963 | 0.0400
                    Cinderella (1950) | -0.4649 | -0.3392 | 0.9236 | 0.1071
Postino, Il (1994)
                    Man Without a Face, The (1993) | -0.6124 | -0.3340 | 0.8783 | 0.0571
Postino, Il (1994)
                    Mad City (1997) | -0.7482 | -0.3325 | 0.9370 | 0.0419
Postino, Il (1994)
                    First Knight (1995) | -0.5258 | -0.3236 | 0.8544 | 0.0714
Postino, Il (1994)
                    Santa Clause, The (1994) | -0.6433 | -0.3217 | 0.8539 | 0.0433
Postino, Il (1994)
Postino, Il (1994) | Breakdown (1997) | -0.4763 | -0.3175 | 0.9216 | 0.0948
```

```
Star Wars (1977) | Fathers' Day (1997) | -0.6625 | -0.4417 | 0.9074 | 0.0397

Star Wars (1977) | Jason's Lyric (1994) | -0.9661 | -0.3978 | 0.8110 | 0.0141

Star Wars (1977) | Lightning Jack (1994) | -0.7906 | -0.3953 | 0.9361 | 0.0202

Star Wars (1977) | Marked for Death (1990) | -0.5922 | -0.3807 | 0.8729 | 0.0361

Star Wars (1977) | Mixed Nuts (1994) | -0.6219 | -0.3731 | 0.8806 | 0.0303

Star Wars (1977) | Poison Ivy II (1995) | -0.7443 | -0.3722 | 0.7169 | 0.0201

Star Wars (1977) | In the Realm of the Senses (Ai no corrida) (1976) | -0.8090 | -0.3596 | 0.8108 | 0.0162

Star Wars (1977) | What Happened Was... (1994) | -0.9045 | -0.3392 | 0.8781 | 0.0121

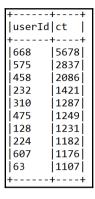
Star Wars (1977) | Female Perversions (1996) | -0.8039 | -0.3310 | 0.8670 | 0.0141

Star Wars (1977) | Celtic Pride (1996) | -0.6062 | -0.3175 | 0.8998 | 0.0220
```

+			<del></del>				
userId	movieId	rating	timestamp				
1	16	4.0	  1217897793				
1	24	1.5	1217895807				
1	32	4.0	1217896246				
1	47	4.0	1217896556				
1	50	4.0	1217896523				
1	110	4.0	1217896150				
1	150	3.0	1217895940				
1	161	4.0	1217897864				
1	165	3.0	1217897135				
1	204	0.5	1217895786				
1	223	4.0	1217897795				
1	256	0.5	1217895764				
1	260	4.5	1217895864				
1	261	1.5	1217895750				
1	277	0.5	1217895772				
1	296	4.0	1217896125				
1	318	4.0	1217895860				
1	349	4.5	1217897058				
1	356	3.0	1217896231				
1	377	2.5	1217896373				
+	+	+	++				
only showing top 20 rows							

movie	Id title	genres
  1	Toy Story (1995)	Adventure Animation Children Comedy Fantasy
2	Jumanji (1995)	Adventure Children Fantasy
3	Grumpier Old Men (1995)	Comedy Romance
4	Waiting to Exhale (1995)	Comedy Drama Romance
5	Father of the Bride Part II (1995)	Comedy
6	Heat (1995)	Action Crime Thriller
7	Sabrina (1995)	Comedy Romance
8	Tom and Huck (1995)	Adventure Children
9	Sudden Death (1995)	Action
10	GoldenEye (1995)	  Action Adventure Thriller
11	American President, The (1995)	Comedy Drama Romance
12	Dracula: Dead and Loving It (1995)	Comedy Horror
13	Balto (1995)	Adventure Animation Children
14	Nixon (1995)	Drama
15	Cutthroat Island (1995)	Action Adventure Romance
16	Casino (1995)	Crime Drama
17	Sense and Sensibility (1995)	Drama Romance
18	Four Rooms (1995)	Comedy
19	Ace Ventura: When Nature Calls (1995)	Comedy
20	Money Train (1995)	Action Comedy Crime Drama Thriller

title	maxr minr cntu
+	
Forrest Gump (1994)	5.0  0.5  311
Shawshank Redemption, The (1994)	5.0  0.5  308
Jurassic Park (1993)	5.0  1.0  294
Silence of the Lambs, The (1991)	5.0  0.5  290
Star Wars: Episode IV - A New Hope (1977)	5.0  0.5  273
Matrix, The (1999)	5.0  0.5  261
Terminator 2: Judgment Day (1991)	5.0  0.5  253
Schindler's List (1993)	5.0  0.5  248
Braveheart (1995)	5.0  0.5  248
Fugitive, The (1993)	5.0  1.0  244
Toy Story (1995)	5.0  1.0  232
Usual Suspects, The (1995)	5.0  1.0  228
Star Wars: Episode V - The Empire Strikes Back (1980)	5.0  0.5  228
Raiders of the Lost Ark (Indiana Jones and the Raiders of the Lost Ark)	(1981)   5.0   1.0   224
Star Wars: Episode VI - Return of the Jedi (1983)	5.0  0.5  222
Batman (1989)	5.0  0.5  217
American Beauty (1999)	5.0  1.0  216
Back to the Future (1985)	5.0  1.5  213
Godfather, The (1972)	5.0  1.0  210
+	+
only showing top 20 rows	



```
|userId|movieId|rating|title
668
       6
               5.0
                      |Heat (1995)
668
       858
               5.0
                      |Godfather, The (1972)
668
       1898
               15.0
                      |Philadelphia Story, The (1940)|
668
       1908
               15.0
                      North by Northwest (1959)
668
       910
                5.0
                      |Some Like It Hot (1959)
668
       912
                5.0
                      |Casablanca (1942)
668
       913
                5.0
                      |Maltese Falcon, The (1941)
668
       914
                5.0
                      |My Fair Lady (1964)
668
       919
                5.0
                      |Wizard of Oz, The (1939)
668
       11183
                5.0
                      |English Patient, The (1996)
668
       1204
               5.0
                      Lawrence of Arabia (1962)
668
       1217
               5.0
                      |Ran (1985)
668
       1219
               5.0
                      |Psycho (1960)
668
       1256
               5.0
                      |Duck Soup (1933)
668
       1283
               5.0
                      |High Noon (1952)
668
       1938
               5.0
                      Lost Weekend, The (1945)
668
       1945
               5.0
                      On the Waterfront (1954)
668
       1947
               5.0
                      |West Side Story (1961)
668
       2644
               5.0
                      |Dracula (1931)
668
       2728
               5.0
                      |Spartacus (1960)
only showing top 20 rows
```

```
Rating: (UserID, MovieID, Rating)
-------
Rating(668,5304,4.8525842164777435)
Rating(668,25961,4.8525842164777435)
Rating(668,101862,4.8525842164777435)
Rating(668,80969,4.779325934293423)
Rating(668,93040,4.7528736838886)
Rating(668,25795,4.676957397667861)
```

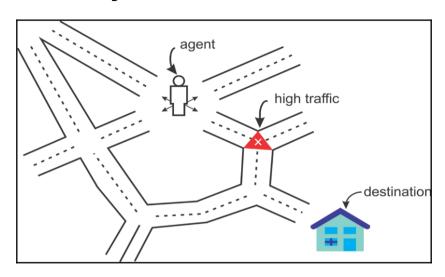
```
(Prediction, Rating)
(3.848087516442212,3.5)
(4.647813269020743,5.0)
(3.578002886107389,4.0)
(3.681217214985231,3.0)
(2.844685318141285,3.0)
```

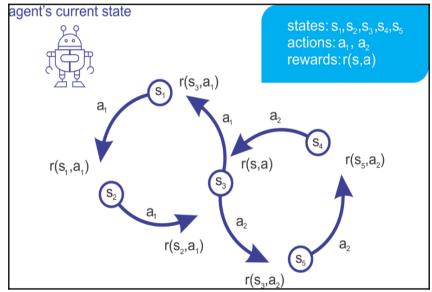
```
Recommendations: (MovieId => Rating)
-----
(5304,4.8525842164777435)
(25961,4.8525842164777435)
(101862,4.8525842164777435)
(80969,4.779325934293423)
(93040,4.7528736838886)
(25795,4.676957397667861)
------
```

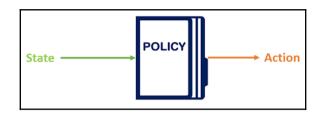


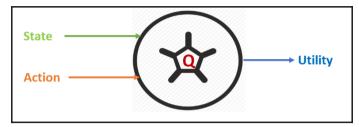
```
Rating: (UserID, MovieID, Rating)
Rating(458,670,4.687132475422945)
Rating (458,214,4.62504244476065)
Rating(458,3467,4.603944438428056)
Rating(458,858,4.590518214337291)
Rating(458,2745,4.57253593653456)
Rating(458,7158,4.5580179461102235)
Rating(458,1546,4.5526318073335865)
Rating (458, 1797, 4.551033119658062)
Rating(458,6301,4.550922059713256)
Rating(458,1361,4.522913373522734)
_____
(Prediction, Rating)
(3.848087516442212,3.5)
(4.647813269020743,5.0)
(3.578002886107389,4.0)
(3.681217214985231,3.0)
(2.844685318141285,3.0)
Test RMSE: = 0.9019872589764074
Recommendations: (MovieId => Rating)
(670, 4.687132475422945)
(214, 4.62504244476065)
(3467, 4.603944438428056)
(858, 4.590518214337291)
(2745, 4.57253593653456)
(7158, 4.5580179461102235)
(1546, 4.5526318073335865)
(1797, 4.551033119658062)
(6301, 4.550922059713256)
(1361, 4.522913373522734)
```

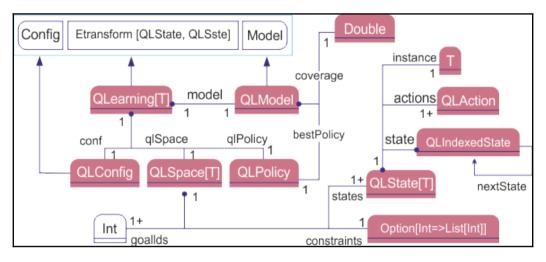
## **Chapter 7: Options Trading Using Q-learning and Scala Play Framework**

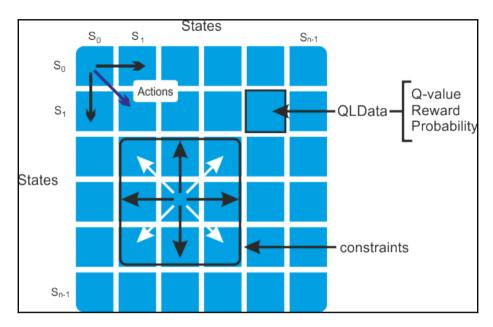


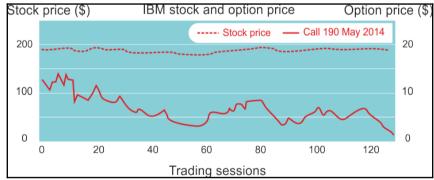


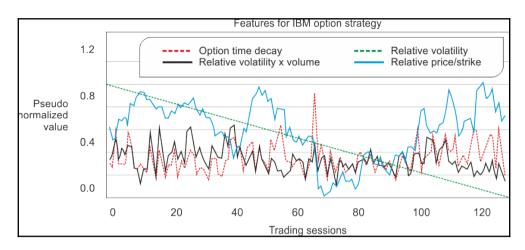




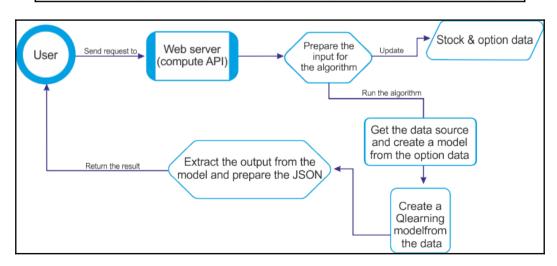


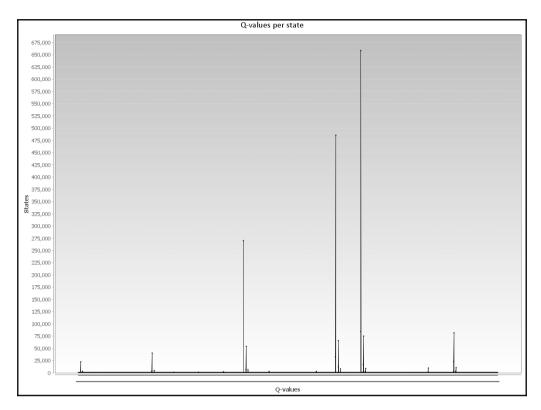


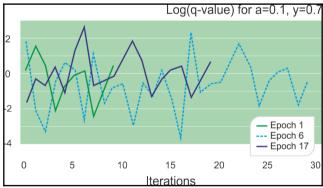


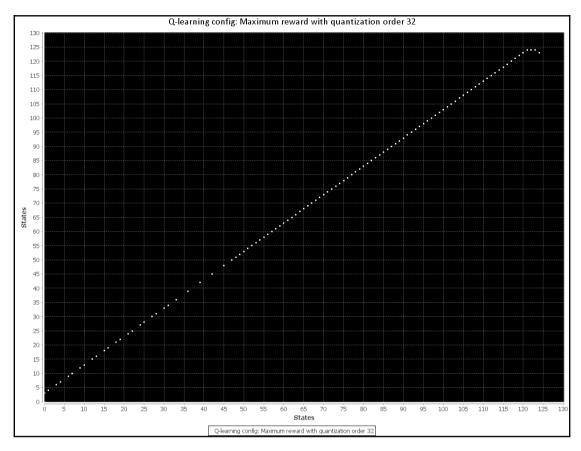


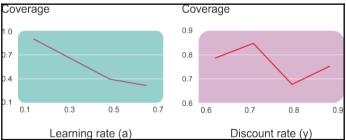
Date	Open	High	Low	Close	Volume	Adj Close
2014-10-03	188.11	189.37	187.56	188.67	3071500	188.67
2014-10-02	187.66	187.78	186.24	186.91	2283100	186.91
2014-10-01	189.91	190.40	186.79	187.17	3705400	187.17
2014-09-30	189.64	190.85	189.15	189.83	2870300	189.83
2014-09-29	188.51	189.96	188.12	189.64	2336300	189.64
2014-09-26	188.93	190.33	188.61	190.06	2493900	190.06
2014-09-25	192.05	192.50	188.97	189.01	4151400	189.01
2014-09-24	191.00	192.45	189.88	192.31	3082600	192.31
2014-09-23	192.75	193.07	191.52	191.62	3301800	191.62

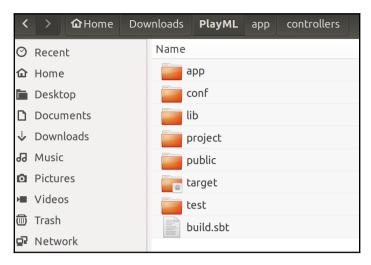


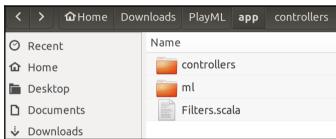


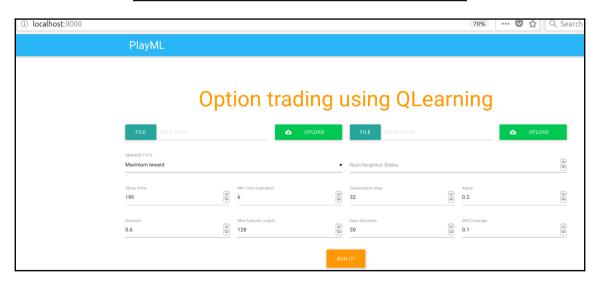


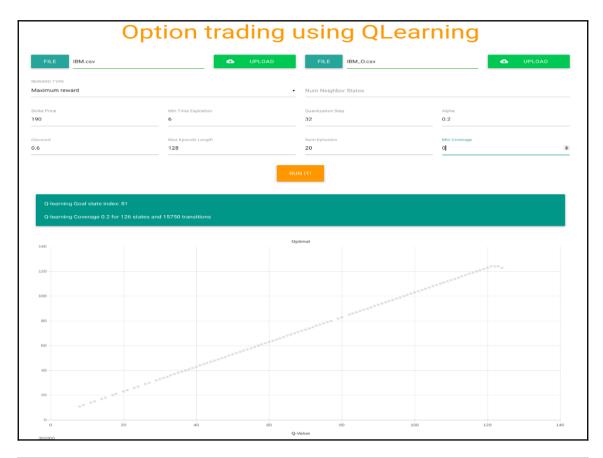


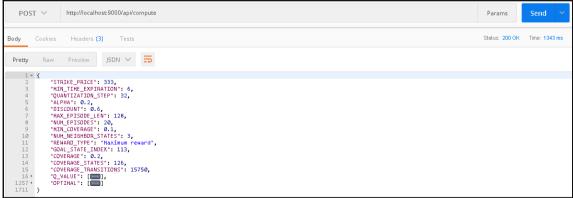






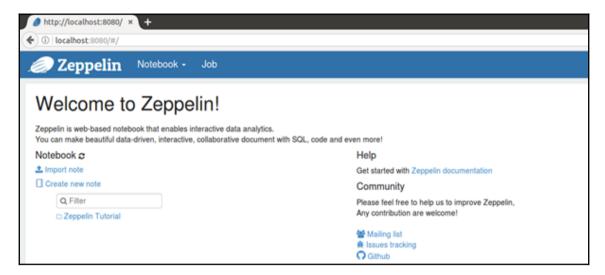




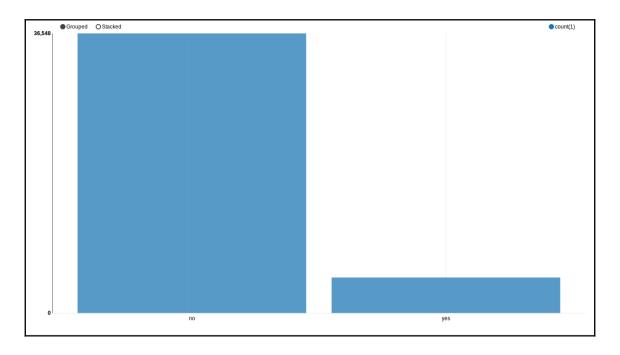


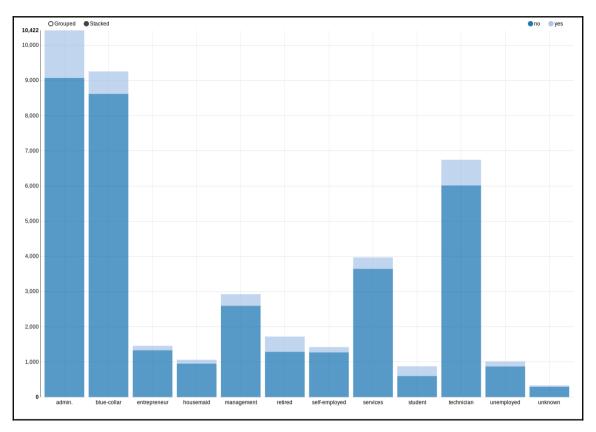
## Chapter 8: Clients Subscription Assessment for Bank Telemarketing using Deep Neural Networks

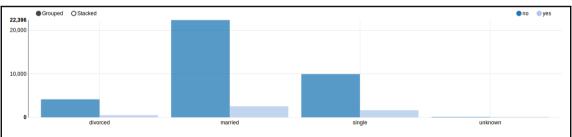
```
asif@ubuntu:~/Zeppelin$ bin/zeppelin-daemon.sh start
Log dir doesn't exist, create /home/asif/Zeppelin/logs
Pid dir doesn't exist, create /home/asif/Zeppelin/run
Zeppelin start
[ OK ]
asif@ubuntu:~/Zeppelin$
```

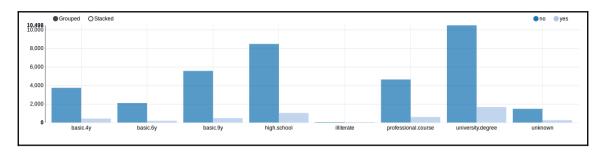


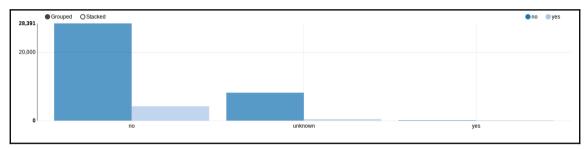


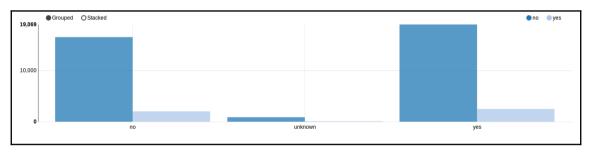


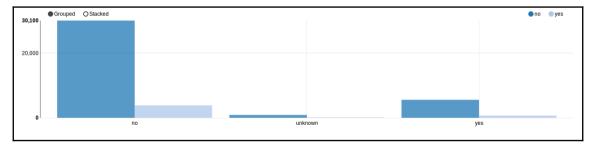


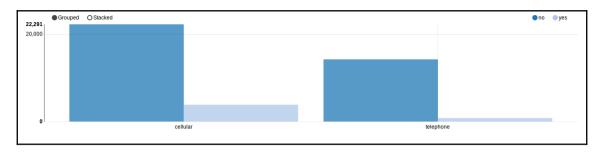


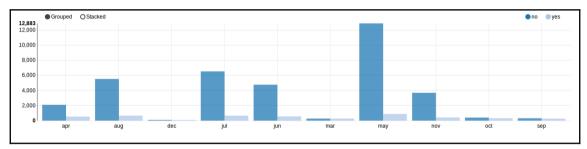


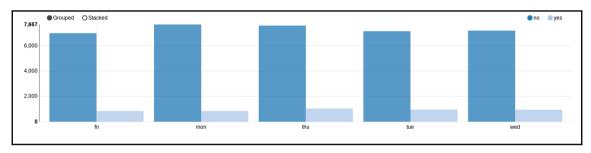


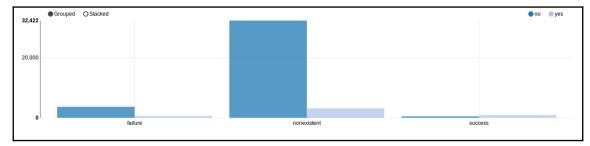


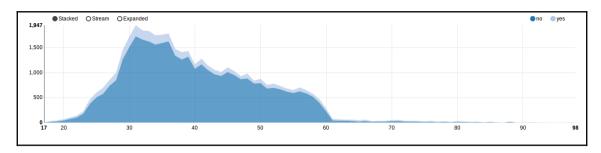


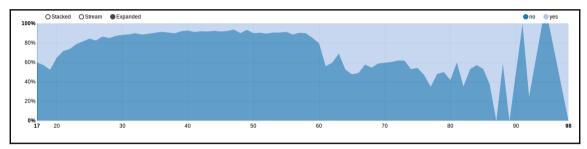


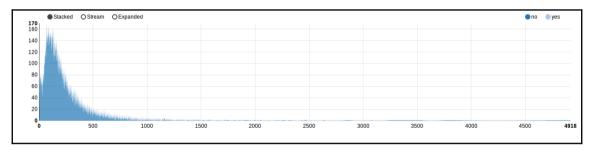


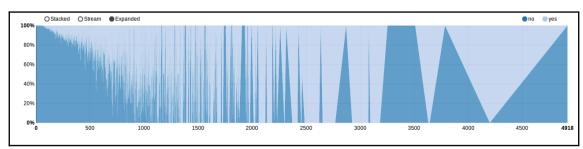


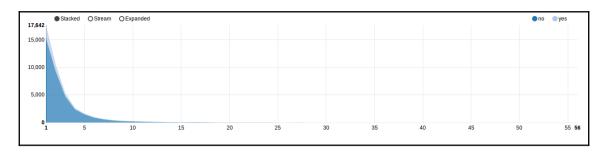


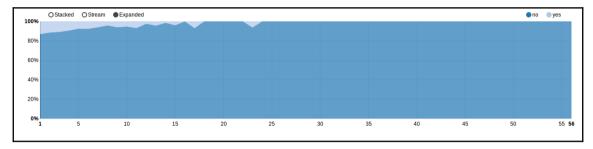


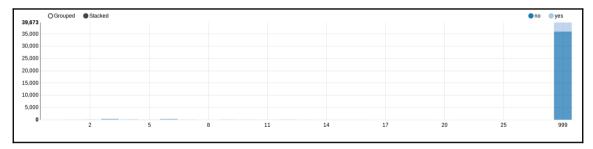


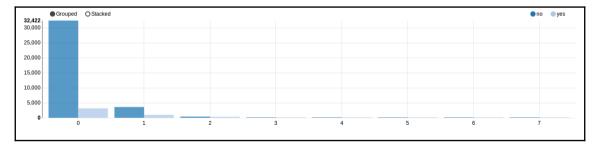


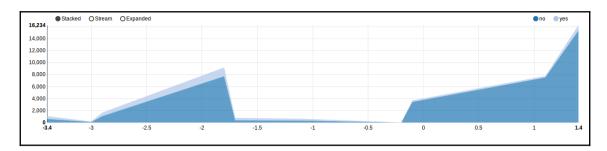


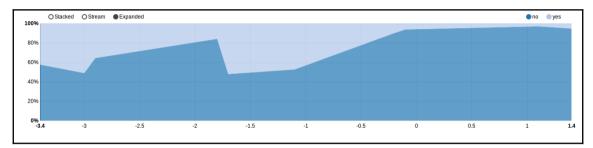


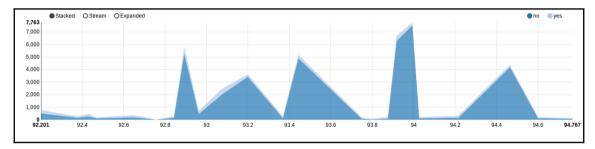


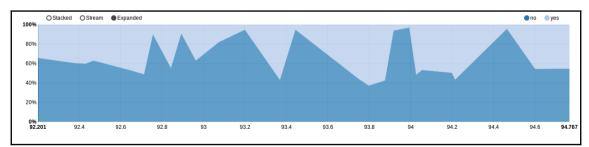


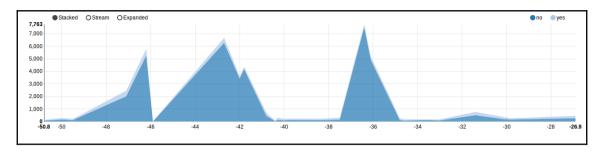


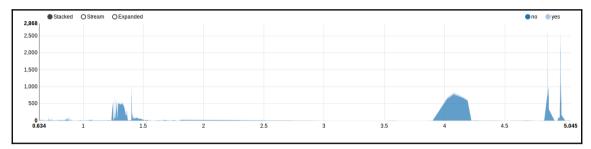


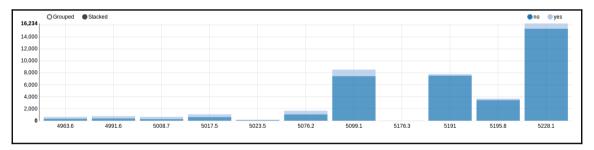





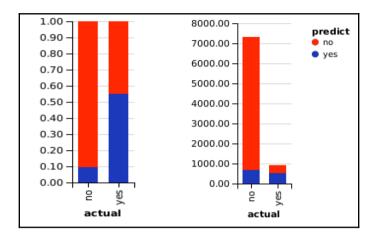




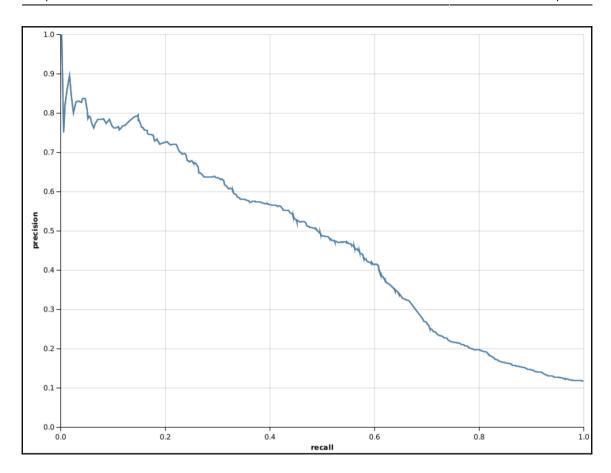


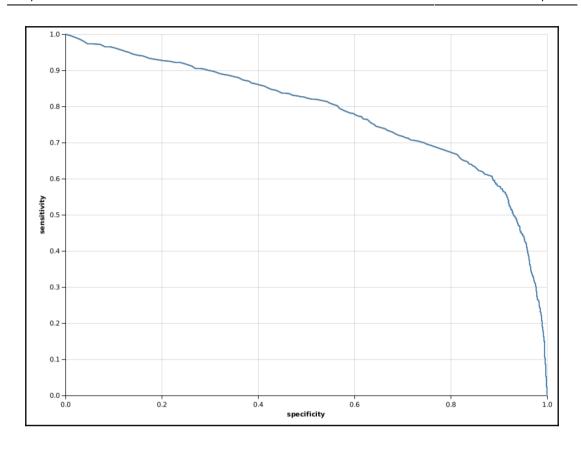


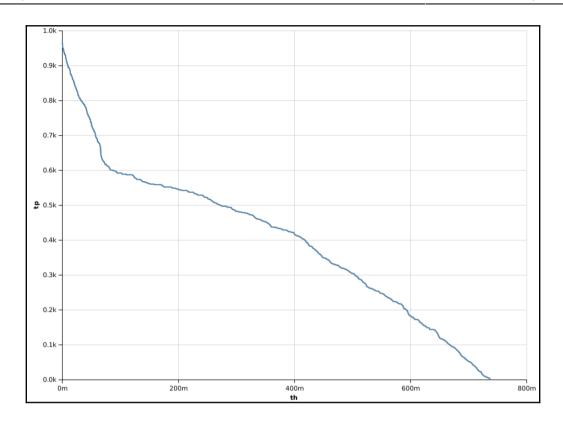


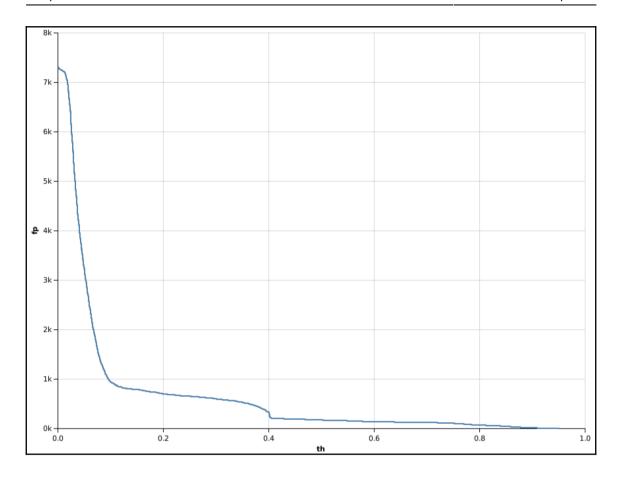


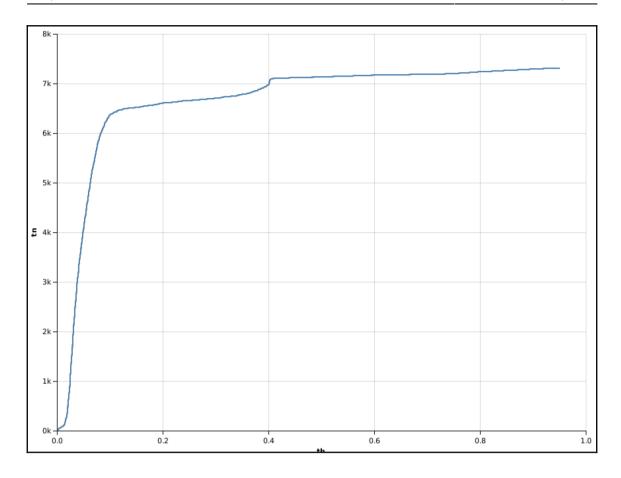
```
Model Metrics Type: Binomial
Description: N/A
model id: dlModel.hex
frame id: test.hex
MSE: 0.08054043
RMSE: 0.28379646
AUC: 0.7632699
logloss: 0.28570446
mean per class error: 0.27243903
default threshold: 0.22040662169456482
CM: Confusion Matrix (Row labels: Actual class; Column labels: Predicted class):
         no
              yes
                   Error
                                    Rate
                             669 / 7,290
       6621
              669
                   0.0918
  yes
       430
              519
                   0.4531
                               430 / 949
Totals
       7051 1188 0.1334 1,099 / 8,239
```

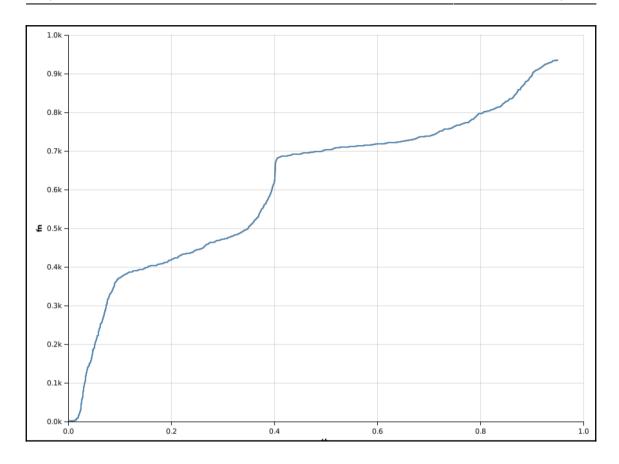






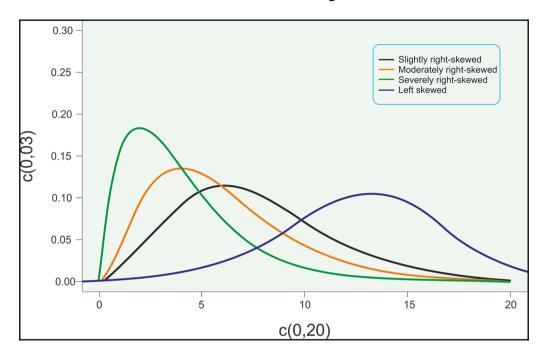


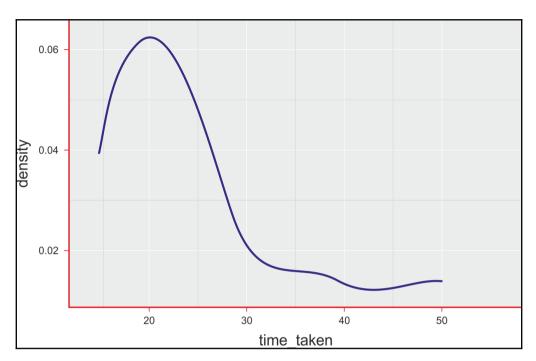


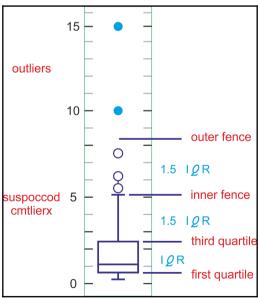


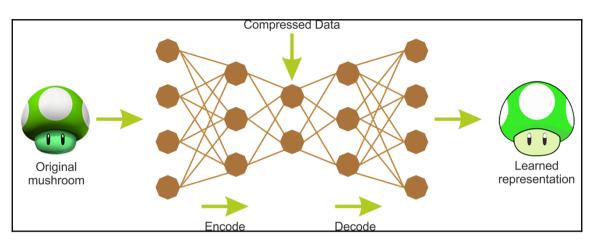
INFO:	Variable Importances:					
INFO:	Variable	Relative	Importance	Scaled	Importance	Percentage
INFO:	month.mar		1.000000		1.000000	0.057811
INFO:	month.dec		0.742578		0.742578	0.042930
INFO:	education.illiterate		0.727627		0.727627	0.042065
INFO:	default.yes		0.711488		0.711488	0.041132
INFO:	marital.unknown		0.681409		0.681409	0.039393
INFO:	month.sep		0.642754		0.642754	0.037159
INFO:	job.unknown		0.637595		0.637595	0.036860
INFO:	month.oct		0.619677		0.619677	0.035824
INFO:	job.student		0.536696		0.536696	0.031027
INFO:	job.housemaid		0.520993		0.520993	0.030119
INFO:						
INFO:	<pre>job.missing(NA)</pre>		0.000000		0.000000	0.000000
INFO:	<pre>month.missing(NA)</pre>		0.000000		0.000000	0.000000
INFO:	education.missing(NA)		0.000000		0.000000	0.000000
INFO:	<pre>day_of_week.missing(NA)</pre>		0.000000		0.000000	0.000000
INFO:	marital.missing(NA)		0.000000		0.000000	0.000000
INFO:	loan.missing(NA)		0.000000		0.000000	0.000000
INFO:	<pre>default.missing(NA)</pre>		0.000000		0.000000	0.000000
INFO:	housing.missing(NA)		0.000000		0.000000	0.000000
INFO:	<pre>poutcome.missing(NA)</pre>		0.000000		0.000000	0.000000
INFO:	<pre>contact.missing(NA)</pre>		0.000000		0.000000	0.000000

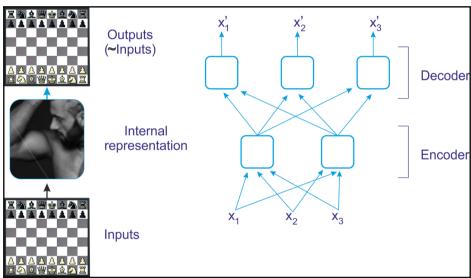
## **Chapter 9: Fraud Analytics Using Autoencoders and Anomaly Detection**



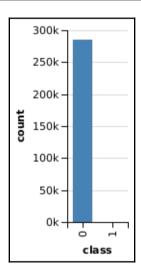


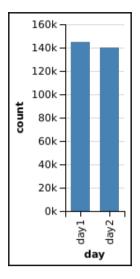


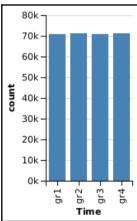


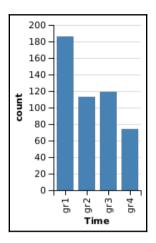


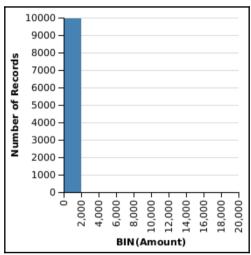
Time	V1	v2	V26	V27 Amount C	lass
+-		+		+-	+
0	-1.3598071336738	-0.0727811733098497	-0.189114843888824	0.133558376740387   149.62	0
0	1.19185711131486	0.26615071205963	0.125894532368176	-0.00898309914322813 2.69	0
1	-1.35835406159823	-1.34016307473609	-0.139096571514147	-0.0553527940384261 378.66	0
1 -	0.966271711572087	-0.185226008082898	-0.221928844458407	0.0627228487293033 123.5	0
2	-1.15823309349523	0.877736754848451	0.502292224181569	0.219422229513348 69.99	0
2   -	0.425965884412454	0.960523044882985	0.105914779097957	0.253844224739337 3.67	0
4	1.22965763450793	0.141003507049326	-0.257236845917139	0.0345074297438413 4.99	0
71-	0.644269442348146	1.41796354547385	-0.0516342969262494	-1.20692108094258 40.8	0
7	-0.89428608220282	0.286157196276544	-0.384157307702294	0.0117473564581996 93.2	0
9	-0.33826175242575	1.11959337641566	0.0941988339514961	0.246219304619926 3.68	0
+-					

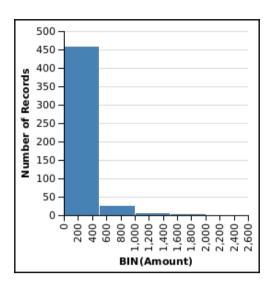




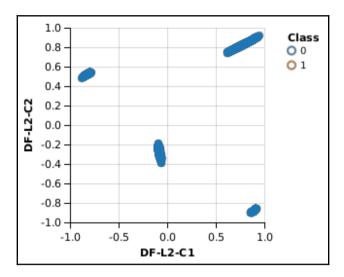




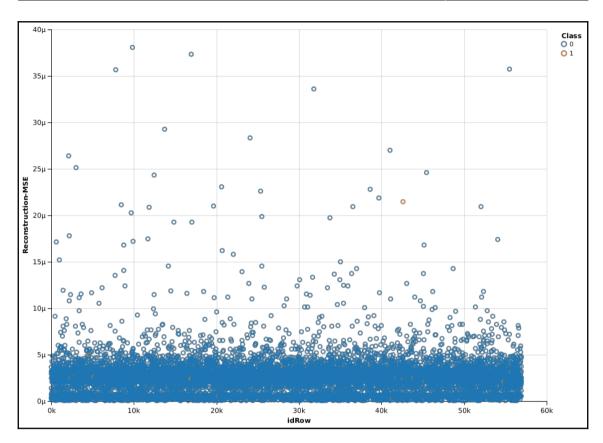


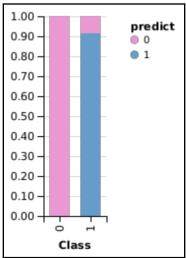


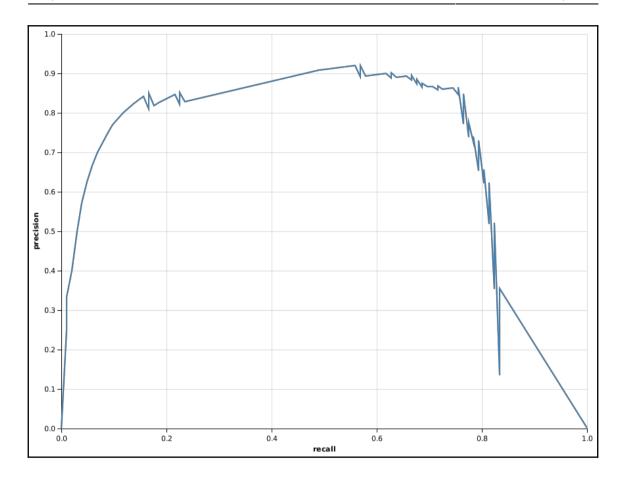
```
Model Metrics Type: AutoEncoder
Description: N/A
model id: DeepLearning_model_1510425525966_1
frame id: train unsupervised.temporary.sample.8.78%
MSE: 0.0016747947
RMSE: 0.040924255
Variable Importances:
       Variable Relative Importance Scaled Importance Percentage
       Time.gr3
                           1.000000
                                              1.000000
                                                         0.266028
                           0.834574
                                              0.834574
       Time.gr1
                                                         0.222020
                           0.458785
                                              0.458785
       Time.ar2
                                                         0.122050
            V13
                           0.380227
                                              0.380227
                                                         0.101151
            V12
                           0.146439
                                              0.146439
                                                         0.038957
                           0.098328
                                              0.098328
                                                         0.026158
       Time.gr4
            V14
                           0.095269
                                              0.095269
                                                         0.025344
             V9
                           0.068873
                                              0.068873
                                                         0.018322
            V17
                           0.062106
                                              0.062106
                                                         0.016522
            V11
                           0.051645
                                              0.051645
                                                         0.013739
             V3
                           0.016222
                                              0.016222
                                                         0.004316
            V22
                           0.016090
                                              0.016090
                                                         0.004280
             V6
                           0.015982
                                              0.015982
                                                         0.004252
            V19
                           0.015074
                                              0.015074
                                                         0.004010
            V28
                           0.014994
                                              0.014994
                                                         0.003989
            V18
                            0.014616
                                              0.014616
                                                         0.003888
            V25
                           0.010810
                                              0.010810
                                                         0.002876
             V1
                                                         0.002830
                           0.010639
                                              0.010639
            V16
                           0.007121
                                              0.007121
                                                         0.001894
Time.missing(NA)
                           0.000000
                                              0.000000
                                                         0.000000
Status of Neuron Layers (auto-encoder, gaussian distribution, Quadratic loss, 776 weights/biases, 16.2 KB, 2,392,362
Layer Units Type Dropout
                                L1
                                         L2 Mean Rate Rate RMS Momentum Mean Weight Weight RMS Mean Bias Bias RMS
         34 Input 0.00 %
                        0 0.000000 0.000000 0.549217 0.327317 0.000000
                                                                           -0.040651
                                                                                       0.613107 -0.123076 0.560158
    2
         10 Tanh
    3
          2
             Tanh
                        0 0.000000 0.000000 0.031482 0.060843 0.000000
                                                                           -0.042979
                                                                                       0.266792 0.124719 0.119967
         10 Tanh
                                                                                       1.108348 0.023247 0.515582
                        0 0.000000 0.000000 0.111525 0.151304 0.000000
                                                                            0.287284
         34 Tanh
                          0.000000 0.000000 0.252175 0.361352 0.000000
                                                                            0.004365
                                                                                       0.602132 0.197952 0.758697
Scoring History:
          Timestamp
                      Duration Training Speed
                                                 Epochs Iterations
                                                                           Samples Training RMSE Training MSE
2017-11-11 19:39:19 0.719 sec 0.00000 obs/sec 0.00000
                                                                  0
                                                                          0.000000
                                                                                         0.18766
                                                                                                      0.03522
2017-11-11 19:39:21 3.465 sec 42350 obs/sec 1.00000
                                                                     113922.000000
                                                                                         0.04617
                                                                                                       0.00213
                                                                 21 2392362.000000
2017-11-11 19:40:16 57.972 sec
                                 42616 obs/sec 21.00000
                                                                                         0.04092
                                                                                                      0.00167
```

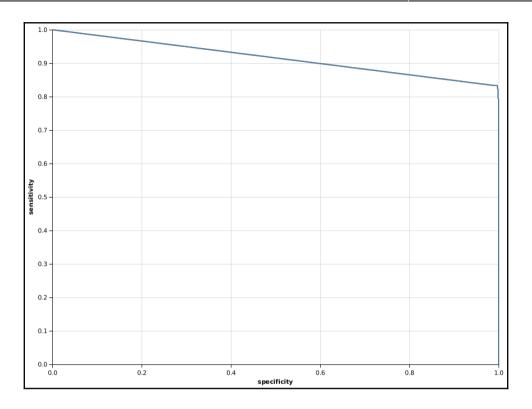


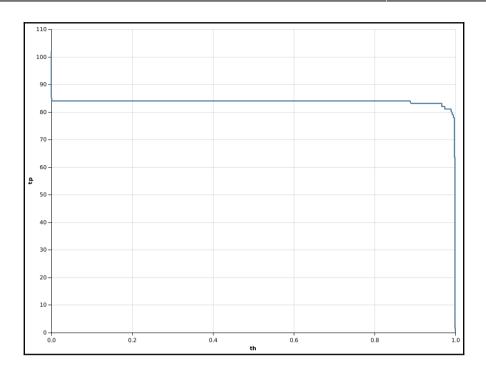
Reconstruction-MSE	Class	idRow				
  7.956054440127814E-7	 I 0	+   0				
6.106976382315064E-7		1				
6.558716037639693E-6	0	2				
8.753354094541301E-7		3				
8.759964479355671E-7	0	4				
5.720411000239647E-7	0	5				
1.015871534556162E-6	0	6				
1.110346446902160	1	7				
8.251552481892629E-7	0	8				
4.216736950810848E-6	0	9				
3.548204047963272	0	10				
3.30049748192825E-7	0	11				
4.504725850972922E-6	0	12				
5.81244841042056E-7	0	13				
8.988460213316904E-7	0	14				
4.308887907806179E-6	0	15				
7.33283846864895E-7	0	16				
2.571894655334004	0	17				
2.341862714880748	0	18				
6.336200448585121E-7	0	19				
++						
only showing top 20 rows						

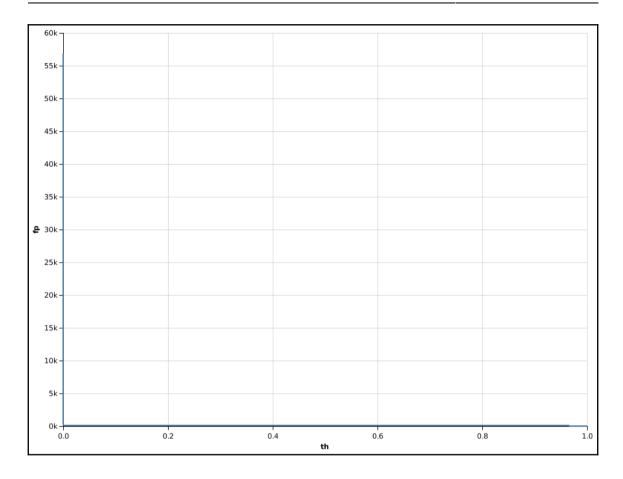


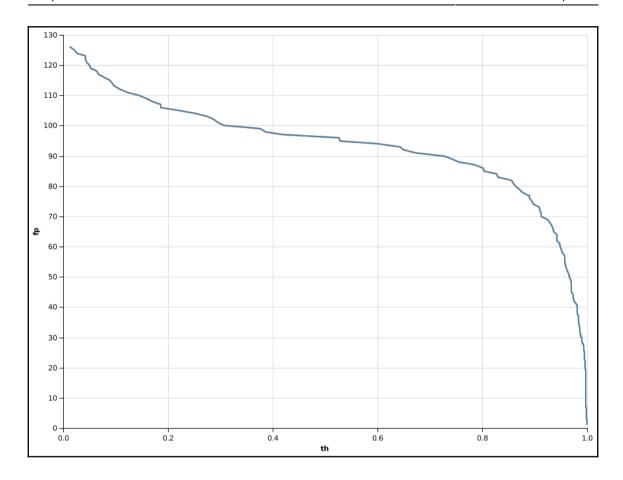


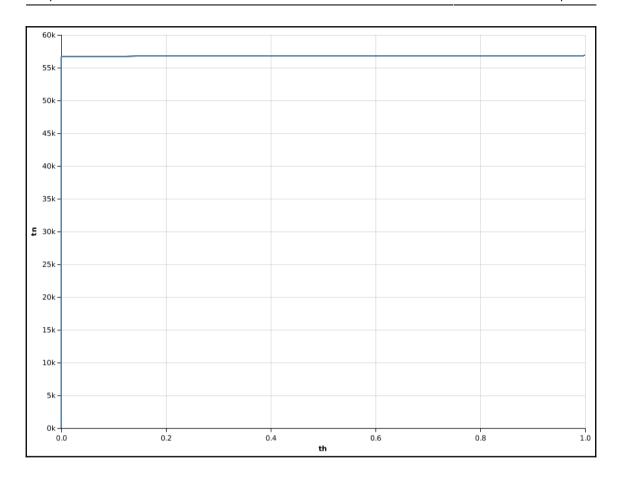


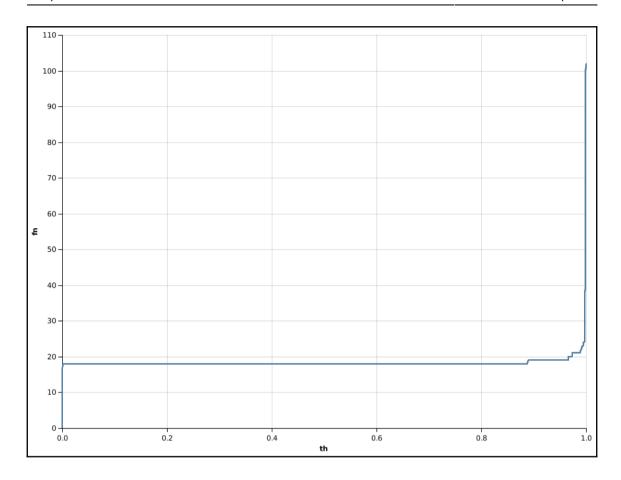






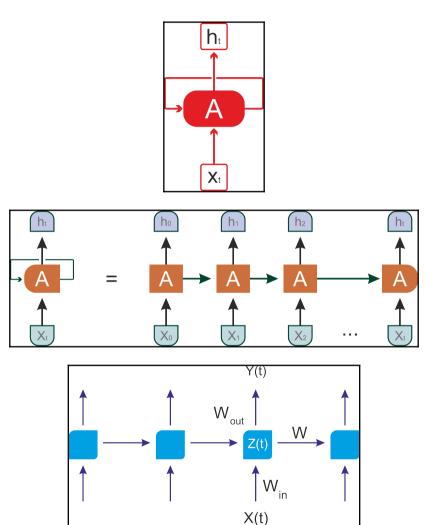


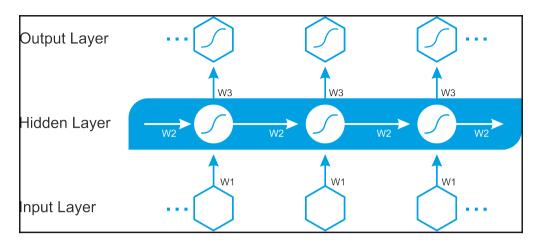


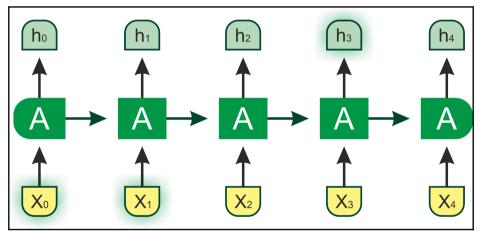


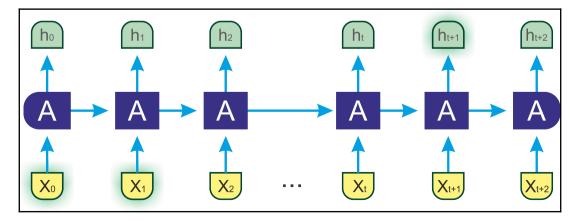
```
INFO: Model Metrics Type: Binomial
INFO: Description: Metrics reported on temporary training frame with 9975 samples
INFO: model id: DeepLearning model 1510449558864 3
TNFO: frame id: null
INFO: MSE: 0.013227416
INFO: RMSE: 0.11501051
INFO: AUC: 0.99984205
INFO: logloss: 0.04371999
INFO: mean per class error: 8.1103E-4
      default threshold: 0.06491753458976746
INFO:
INFO: CM: Confusion Matrix (Row labels: Actual class; Column labels: Predicted class):
INFO:
                           Error
                                        Rate
INFO:
              4924
                       8 0.0016
                                  8 / 4,932
                    5043 0.0000
                                  0 / 5,043
INFO:
           1
                 0
INFO: Totals 4924 5051 0.0008 8 / 9,975
INFO: Gains/Lift Table (Avg response rate: 50.56 %):
INFO: Variable Importances:
              Variable Relative Importance Scaled Importance Percentage
INFO:
INFO:
                   V10
                                   1.000000
                                                     1.000000
                                                                0.054188
                    V2
INFO:
                                   0.816018
                                                     0.816018
                                                                0.044218
INFO:
                   V27
                                   0.729896
                                                     0.729896
                                                                0.039551
INFO:
                   V4
                                   0.726038
                                                     0.726038
                                                                0.039342
                   V12
                                                     0.717349
INFO:
                                   0.717349
                                                                0.038872
INFO:
                   V11
                                   0.709694
                                                     0.709694
                                                                0.038457
INFO:
                   V9
                                   0.658070
                                                     0.658070
                                                                0.035659
                   V22
INFO:
                                   0.632086
                                                     0.632086
                                                                0.034251
INFO:
                    V1
                                   0.624529
                                                     0.624529
                                                                0.033842
                   V7
                                                     0.619922
INFO:
                                                                0.033592
                                  0.619922
INFO: ---
                                   0.451975
                                                     0.451975
                                                                0.024492
INFO:
              Time.gr1
INFO:
                   V14
                                   0.450914
                                                     0.450914
                                                                0.024434
                   V15
                                   0.424829
                                                     0.424829
                                                                0.023021
INFO:
                   V13
INFO:
                                   0.397348
                                                     0.397348
                                                                0.021531
INFO:
                    V8
                                   0.391477
                                                     0.391477
                                                                0.021213
TNFO:
                    V6
                                   0.383357
                                                     0.383357
                                                                0.020773
INFO:
                   V17
                                                                0.019099
                                   0.352461
                                                     0.352461
INFO:
                   V21
                                   0.339572
                                                     0.339572
                                                                0.018401
              Time.gr2
                                   0.337747
                                                     0.337747
                                                                 0.018302
                                                                0.000000
INFO: Time.missing(NA)
                                   0.000000
                                                     0.000000
```

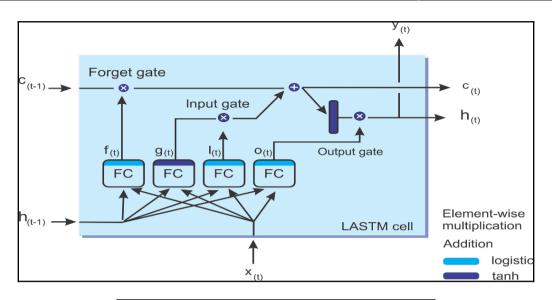
## **Chapter 10: Human Activity Recognition using Recurrent Neural Networks**











$$\mathbf{i}_{(t)} = \sigma \left( \mathbf{W}_{xi}^{T} \cdot \mathbf{x}_{(t)} + \mathbf{W}_{hi}^{T} \cdot \mathbf{h}_{(t-1)} + \mathbf{b}_{i} \right)$$

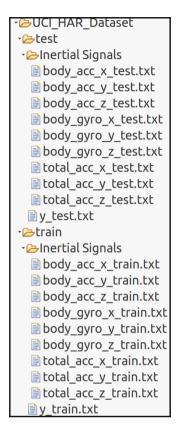
$$\mathbf{f}_{(t)} = \sigma \left( \mathbf{W}_{xf}^{T} \cdot \mathbf{x}_{(t)} + \mathbf{W}_{hf}^{T} \cdot \mathbf{h}_{(t-1)} + \mathbf{b}_{f} \right)$$

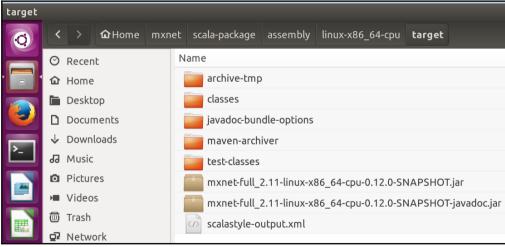
$$\mathbf{o}_{(t)} = \sigma \left( \mathbf{W}_{xo}^{T} \cdot \mathbf{x}_{(t)} + \mathbf{W}_{ho}^{T} \cdot \mathbf{h}_{(t-1)} + \mathbf{b}_{o} \right)$$

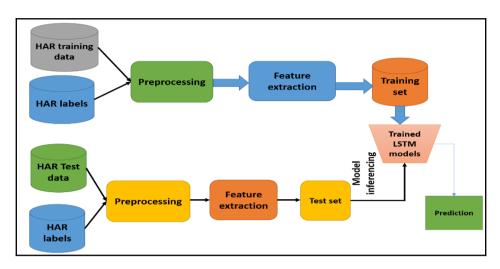
$$\mathbf{g}_{(t)} = \tanh \left( \mathbf{W}_{xg}^{T} \cdot \mathbf{x}_{(t)} + \mathbf{W}_{hg}^{T} \cdot \mathbf{h}_{(t-1)} + \mathbf{b}_{g} \right)$$

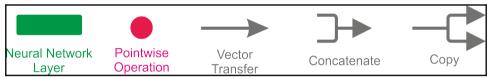
$$\mathbf{c}_{(t)} = \mathbf{f}_{(t)} \otimes \mathbf{c}_{(t-1)} + \mathbf{i}_{(t)} \otimes \mathbf{g}_{(t)}$$

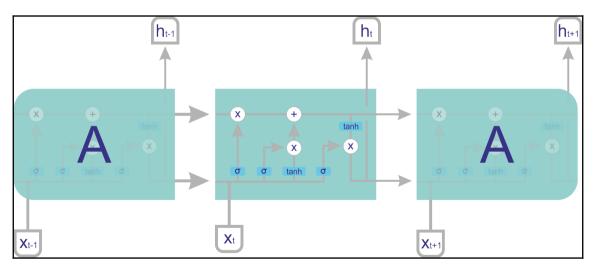
$$\mathbf{y}_{(t)} = \mathbf{h}_{(t)} = \mathbf{o}_{(t)} \otimes \tanh \left( \mathbf{c}_{(t)} \right)$$

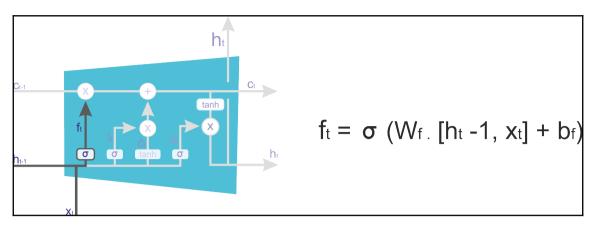


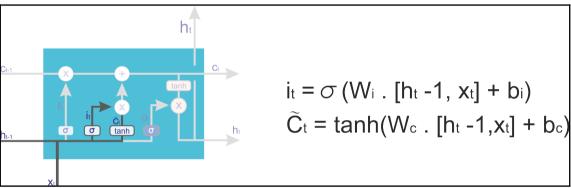


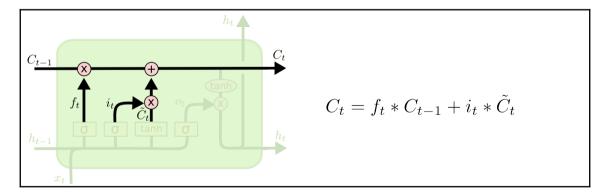


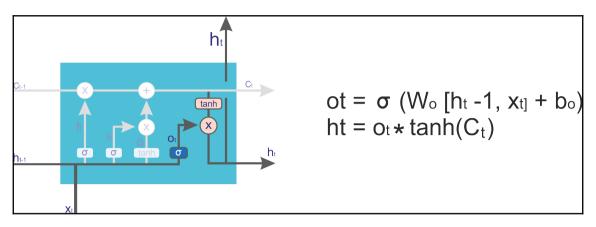


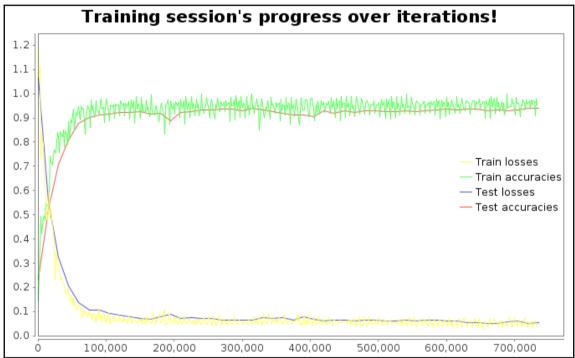


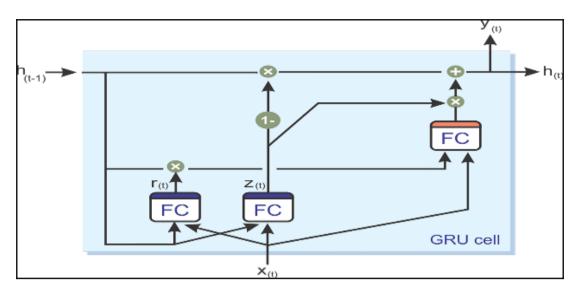












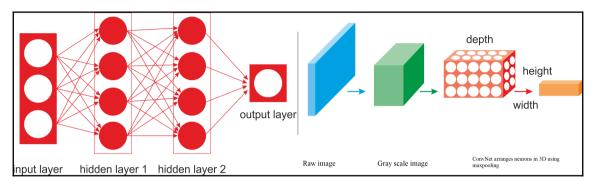
$$\mathbf{z}_{(t)} = \sigma \left( \mathbf{W}_{xz}^{T} \cdot \mathbf{x}_{(t)} + \mathbf{W}_{hz}^{T} \cdot \mathbf{h}_{(t-1)} \right)$$

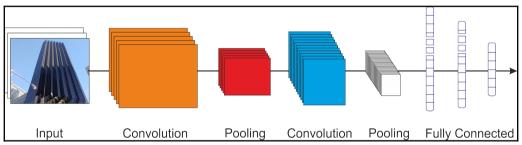
$$\mathbf{r}_{(t)} = \sigma \left( \mathbf{W}_{xr}^{T} \cdot \mathbf{x}_{(t)} + \mathbf{W}_{hr}^{T} \cdot \mathbf{h}_{(t-1)} \right)$$

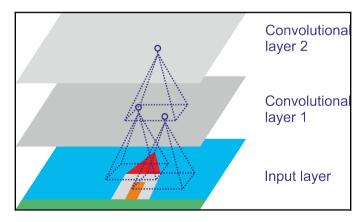
$$\mathbf{g}_{(t)} = \tanh \left( \mathbf{W}_{xg}^{T} \cdot \mathbf{x}_{(t)} + \mathbf{W}_{hg}^{T} \cdot \left( \mathbf{r}_{(t)} \otimes \mathbf{h}_{(t-1)} \right) \right)$$

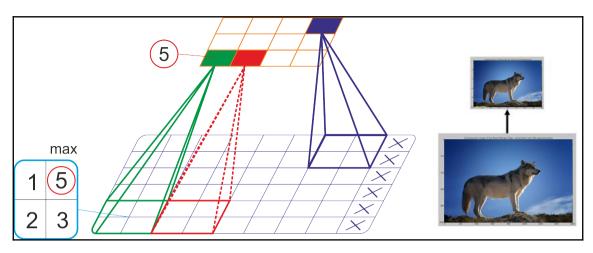
$$\mathbf{h}_{(t)} = \left( 1 - \mathbf{z}_{(t)} \right) \otimes \mathbf{h}_{(t-1)} + \mathbf{z}_{(t)} \otimes \mathbf{g}_{(t)}$$

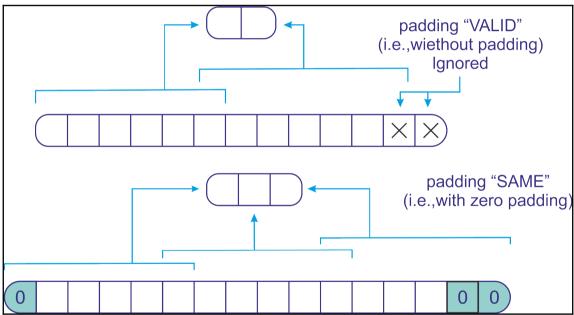
## **Chapter 11: Image Classification using Convolutional Neural Networks**



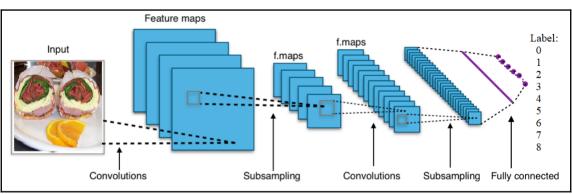


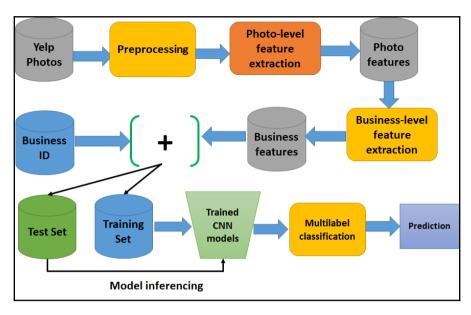








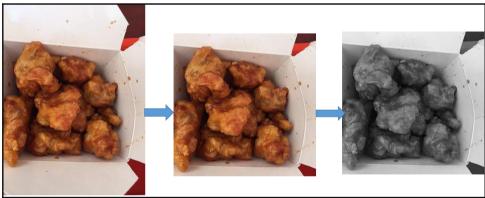


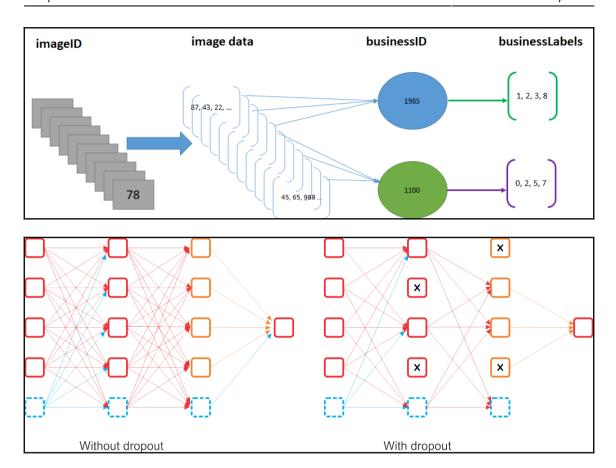












## Index